

INSIGHTS NEWSLETTER - AUGUST 2023



## **DISCLAIMER**

Please note that the information provided in this newsletter regarding historical profit/losses from racing investments is for informational purposes only. It should not be considered as financial or investment advice.

Investing on horse and greyhound racing involves a degree of risk, and past performance is not necessarily indicative of future results. The outcomes of horse races are subject to various factors and uncertainties that can influence the results.

We strongly encourage all readers to exercise caution and to bet responsibly. Set a budget for your betting activities and only wager amounts that you can afford to lose.

Gambling can be addictive, and if you or someone you know is struggling with gambling-related issues, we recommend seeking professional help or contacting relevant support organizations.

By accessing and using the information in this newsletter, you acknowledge that you understand the risks associated with gambling and that you assume full responsibility for any actions you take based on the information provided.

All pages and content within this newsletter are explicitly 18+ only. Gamble Responsibly. Visit <a href="www.gamblinghelponline.org.au">www.gamblinghelponline.org.au</a> or call Gambling Help on 1800 858 858.



## **SUMMARY**

We are delighted to bring to you the August 2023 edition of the Statfreaks Bulletin. Consider it your authoritative guide for the most up-to-date and compelling insights in the realm of statistical analysis for horse and greyhound racing.

In this month's issue, we have curated a selection of recent news from the ever-evolving Statfreaks universe. We've devoted time to answer several inquiries, particularly regarding horses that start at short prices, and have performed a comparative analysis between Betfair POT% and Fixed win POT%. We've also delved into examining the predicted settling positions at prominent racing venues like Moonee Valley and Rosehill Gardens.

An early sneak peek into the Race Targeting update for our cutting-edge RAPRO system is included in the edition. We've also revisited our Rider/Trainer and Combo tracking system from last month, providing the latest developments and findings.

Furthermore, we have delved deeper into the examination of Lay Opportunities involving Favourites. We also deliver a comprehensive analysis of the Top Performing Horses and Greyhounds of 2023.

We hope you will find this wealth of information around horse and greyhound racing statistics not just informative, but truly enjoyable and useful in your journey with us.

Happy Reading and Racing!



## **TABLE OF CONTENTS – THIS EDITION**

TITLE	DESCRIPTION
LATEST NEWS	<ul><li>Latest news and updates withing the statfreaks world.</li><li>Social Media</li></ul>
QUESTIONS & ANSWERS – AUGUST 23	Questions and Answers submitted via the contact form.  Short Price Open Strike Rates (Horses)  Betfair POT% vs Average Fixed Price POT% for Favourites (Horses)  Win Strike Predicted Settle Positions 1-4 (Horses)  Moonee Valley  Rosehill Gardens
RAPRO EXPERT FORM/STATFREAKS SOFTWARE UPDATES	New Features/Updates     Race Form Search – Targeting certain types of races
J/T ROLLING /TRACKING SUMMARY UPDATE	Rolling table containing past rider/trainer and combo listings tracked each month.  Rider  Trainer  Combo's
ANALYSIS MODELS	<ul> <li>Lay Opportunities – Horses Favourites.</li> <li>Top Win Performing Data Horses 2023.</li> <li>Top Win Performing Data Greyhounds 2023.</li> </ul>
OUR METHODOLOGY	High level detail with the tools and systems we use to generate analysis and insights.

## **LATEST NEWS**

Throughout the month of August, our team is hitting the ground running as we gear up for the pulse-pounding excitement of the spring racing carnival.

This year, we're diving headfirst into a treasure trove of data, analysing the twists and turns of carnival races at key venues, and unpacking the secret recipes behind the stellar performances of riders and trainers during the big events.

Meanwhile, our social media gurus are cranking up their creativity to eleven. They're set on a mission to post insightful content, ensuring that no day goes by without a sprinkle of fresh knowledge for our ever-growing band of followers.

We're stoked to announce that our trusty RAPRO database platform has received a turbo boost. The Statfreaks module now sports an uber-cool feature allowing users to conduct targeted race analysis using advanced filters, all tied neatly with a direct link to the form function.

And for all you Greyhound fans out there, hold onto your hats! We've got upgrades under the hood and we're stoked about some major bells and whistles we plan to roll out in the near future. Stay tuned for the fun to unfold!

Regards,

The Statfreaks Team





#### FOLLOW STATFRAKS ON SOCIAL FOR DAILY INSIGHTS

## X / TWITTER



Statfreaks.com.au (@Stat\_Freaks) / X (twitter.com)

https://twitter.com/Stat\_Freaks

## **FACE BOOK**



Statfreaks On Facebook

https://www.facebook.com/statfreaks

## **INSTAGRAM**



Statfreaks on Instagram

https://www.instagram.com/stat\_freaks/

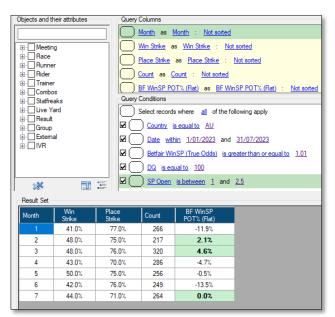


#### What is the winning frequency of horses that start with a price around or below \$2.5 and overlap with data from statfreaks?

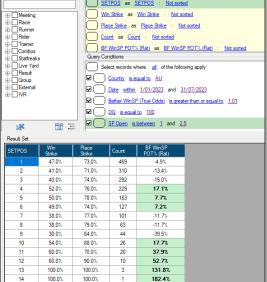
An initial study has revealed some intriguing findings. Notably, the anticipated settling position for racers starting at a low price in the market (\$2.5 or under) catches our eye. The statistics show that when our statfreaks data predicts these runners will settle between positions 4 and 6 and start within this low-price bracket, they tend to win half the time, based on data from 2023.

When we dissect these statistics using our PR2 (projected position at the 200m mark), we note a win rate of 50% and a slight historical advantage when using the betfair win sp.

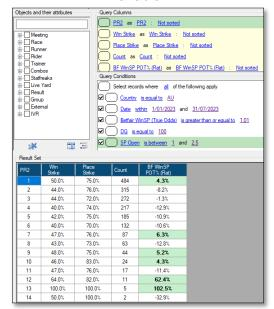
#### 2023 by Month




## 2023 by Statfreaks Predicted Settle Position



#### 2023 by Statfreaks Predicted PR2 Variable



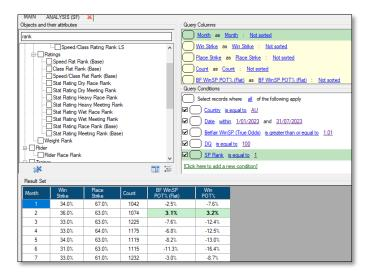
HAVE A QUESTION?: <u>WWW.STATFREAKS.COM.AU/CONTACT/</u>

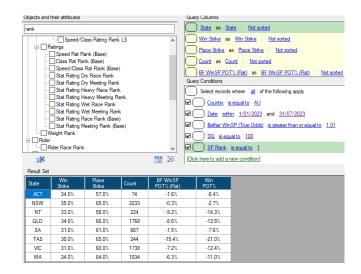




What is the typical disparity in POT% between the Betfair Win Starting SP and the Average Win Fixed Closing Price for Favorites?

By focusing on Favorites, we can examine the Profit on Turnover totals relative to both the Betfair Starting SP and the Average Win Fixed Closing Price. The information suggests that the Betfair SP (with commission included) yields a superior POT% (more favourable pricing) compared to a closing fixed win price. This pattern holds true across all months and all regions within Australia.





Have a question?: www.statfreaks.com.au/contact/



#### What are the win strike rates and POT% for Moonee Valley when Statfreaks predicts a horse to be in the top 4 settle positions?

Breaking down the analysis into three categories enables us to gain deeper insights into how the predicted settling position variable from Statfreaks is functioning across strike rates and historical Profit on Turnover (POT%).

By applying filters to consider only races with a minimum field size of eight or more, and focusing solely on data from 100% quality races, we have initially segmented the data points by field size. The highest strike rates and positive historical POT% tend to occur in field sizes of 8 to 9.

Upon grouping by barrier numbers, the highest strike rate is found within the groups 1 to 3. However, the greater POT% is detected with runners situated between barriers 4 and 7. This suggests that the market is shortening the odds for many runners starting in positions 1-3, which subsequently creates better value for positions 4-7, despite a lower strike rate.

The strike rate shows little variation across different distances, though a larger disparity exists between sprint versus middle and staying races. The data may imply that in sprint races, runners meeting this criteria are bet on more heavily than those in middle and staying distance races.

Query Conditions

DQ is equal to 100

Country is equal to AU

Track Name starts with Moonee Valley

Starters Final is greater than or equal to 8

Starters Final	Win Strike	Place Strike	Count	BF WinSP POT% (Flat)	Win POT%
8	13.0%	37.0%	193	79.2%	13.4%
9	16.0%	35.0%	289	25.1%	8.5%
10	11.0%	32.0%	235	-22.3%	-25.6%
11	8.0%	27.0%	135	-44.6%	-52.9%
12	13.0%	29.0%	112	77.2%	27.0%
13	0.0%	19.0%	16	-100.0%	-100.0%
14	11.0%	25.0%	28	29.6%	9.3%
15	8.0%	25.0%	12	300.6%	166.7%

Barrier Group (GRP)	Win Strike	Place Strike	Count	BF WinSP POT% (Flat)	Win POT%
a.1-3	16.0%	39.0%	218	16.7%	2.9%
b.4-7	12.0%	29.0%	302	46.9%	19.4%
c.8-12	10.0%	27.0%	175	2.8%	-14.7%
d.13-16	0.0%	0.0%	7	-100.0%	-100.0%

Distance Text	Win Strike	Place Strike	Count BF WinSP POT% (Flat)		Win POT%	
MIDDLE	12.0%	32.0%	188	42.1%	10.4%	
SPRINT	13.0%	31.0%	323	1.5%	-10.8%	
STAYING	13.0%	32.0%	191	48.1%	25.0%	

Have a question?: www.statfreaks.com.au/contact/

#### \*Important note

- the Betfair Profit on Turnover "POT%" and Profit & Loss "P/L" calculation includes commissions deducted
- Analysis only factors in rides that had a valid betfair SP
- · Past performance is not an indicator for future performance.
- Further insights can be accessed via <a href="www.rapro.com.au">www.rapro.com.au</a> database platform.



What are the win strike rates and POT% for Rosehill when Statfreaks predicts a horse to be in the top 4 settle positions?

Performing the same analysis for Rosehill yields distinctly different results. The highest strike rates generally occur in field sizes of 8 to 10.

When divided into barrier groups, the highest strike rate is found within groups 1 to 3, which also results in a historically positive POT%.

Like Moonee Valley, the strike rate exhibits little variation across different distances, and the POT% is considerably lower in SPRINT races, which also have the lowest strike rate of 11%.

It's clear from the analysis that Moonee Valley presents a much more favourable profile for horses predicted to settle in the top 4, compared to Rosehill.

Query Conditions	
DQ is equal to 100	
☑ Country is equal to AU	
☑ <u>Track Name</u> starts with Rosehill	
Starters Final is greater than or equal to	8

Starters Final	Win Strike	Place Strike	Count	Count BF WinSP POT% (Flat)	
8	15.0%	40.0%	136	-24.2%	-30.7%
9	17.0%	37.0%	133	-16.4%	-18.2%
10	15.0%	38.0%	145	21.3%	7.9%
11	11.0%	31.0%	131	-8.7%	-18.6%
12	12.0%	28.0%	144	-4.0%	-6.9%
13	9.0%	23.0%	100	-21.3%	-24.3%
14	8.0%	24.0%	74	-7.1%	-22.8%
15	8.0%	25.0%	24	-25.5%	-23.8%
16	2.0%	17.0%	46	-73.4%	-71.1%
18	13.0%	17.0%	24	56.1%	47.5%
20	25.0%	25.0%	4	375.0%	357.5%

Barrier Group (GRP)	Win Strike	Place Strike	Count	BF WinSP POT% (Flat)	Win POT%
a.1-3	14.0%	38.0%	237	15.9%	7.3%
b.4-7	11.0%	29.0%	389	-39.1%	-41.2%
c.8-12	12.0%	29.0%	294	3.9%	-4.3%
d.13-16	11.0%	26.0%	35	85.6%	53.7%
e.17-24	0.0%	0.0%	6	-100.0%	-100.0%

Distance Text	Win Strike	Place Strike	Count	BF WinSP POT% (Flat)	Win POT%
MIDDLE	12.0%	30.0%	433	-2.1%	-8.1%
SPRINT	11.0%	31.0%	303	-18.4%	-24.6%
STAYING	13.0%	33.0%	225	-6.4%	-14.7%

Have a question?: www.statfreaks.com.au/contact/

#### \*Important note

- the Betfair Profit on Turnover "POT%" and Profit & Loss "P/L" calculation includes commissions deducted.
- · Analysis only factors in rides that had a valid betfair SP
- · Past performance is not an indicator for future performance.
- Further insights can be accessed via <u>www.rapro.com.au</u> database platform.



## **JOCKEY/TRAINER REVIEW PROCESS**

At the end of each month, we identify the top jockeys and trainers based on our detailed data analysis. These are individuals who have consistently demonstrated exceptional strike rate performance and contributed to profitable outcomes when ranked high on our statfreaks ratings. Instead of just acknowledging their performance for the previous month, we add them to our watchlist for the coming months. When a rider/trainer has dropped out of market performance for more than 3 months rolling, they are removed from the tracking table.

Every **month**, we'll revisit these top performers in a dedicated edition of our newsletter. We will re-analyze their performance during this period, looking at their wins, losses, and overall profitability using the Betfair Starting Price. This approach will help us understand the longer-term patterns and consistency of these high achievers, providing you with a more holistic view of their performance. We believe this system can provide an extra edge over the market.

The following sections will present the completed analysis for July 2023 and provide an update on the tracking table system.

## **JOCKEY'S (AUD)**

The below table display's riders that had a win strike rate equal or above 33% when ranked 1 (Top in race) on our Statfreaks AI ratings and returned a positive profit on turnover for July 2023.

These riders combined with Statfreaks AI data have outperformed market expectations and were profitable for July 2023.

Rider Name	State	Win Strike	Place Strike	Count	BF WinSP POT% (Flat)
Tyler Schiller	NSW	55.0%	82.0%	11	32.8%
Ryan Maloney	QLD	55.0%	91.0%	11	31.3%
Angela Jones	QLD	50.0%	80.0%	10	27.0%
Jarrod Fry	VIC	43.0%	57.0%	14	28.3%
Rhys Mcleod	VIC	40.0%	90.0%	10	24.7%
Daniel Stackhouse	VIC	40.0%	50.0%	10	97.4%
Ashley Butler	QLD	40.0%	50.0%	10	25.7%
Adam Hyeronimus	NSW	36.0%	73.0%	11	11.5%
Jamie Mott	VIC	36.0%	55.0%	11	16.6%
Ben Thompson	QLD	36.0%	82.0%	11	35.9%
Nick Heywood	NSW	35.0%	55.0%	20	8.4%
Carleen Hefel	VIC	33.0%	67.0%	15	16.2%

STATFREAKS RATING RACE RANK = 1



**RED STAR RATED** 

TOP PERFORMANING RIDERS

#### **July 2023**

Throughout the month of July 2023, these jockeys have successfully secured rides that have proven to be extremely advantageous in the races they have participated in. Therefore, it is recommended to prioritize and consider each of their rides when they are ranked as the top contenders in a race based on statfreaks ratings. Additionally, it is important to assess whether any prevailing conditions on the race day further reinforce the selection, enhancing the potential for a favorable investment.

#### \*Important note:

- the Betfair Profit on Turnover "POT%" and Profit & Loss "P/L" calculation includes commissions deducted.
- · Analysis only factors in rides that had a valid betfair SP, grouped by state.
- · Past performance is not an indicator for future performance.
- Further insights can be accessed via www.rapro.com.au database platform.



### TRAINER'S (AUD)

The table below showcases trainers from July 2023, who achieved a win rate of 33% or higher when ranked as number 1 (the top contender) based on our Statfreaks AI ratings. These trainers have surpassed market expectations and proven to be profitable for July 2023.

Trainer	State	Win Strike	Place Strike	Count	BF WinSP POT% (Flat)
T J Gollan	QLD	47.0%	80.0%	15	58.1%
K R Mahoney	WA	45.0%	55.0%	11	31.1%
T N Pike	WA	36.0%	73.0%	11	19.5%
K A Lees	NSW	35.0%	70.0%	20	20.7%
C Maher & D Eustace	NSW	33.0%	67.0%	12	14.8%
Patrick Payne	VIC	33.0%	40.0%	15	15.7%

STATFREAKS RATING RACE RANK = 1



July 2023

TOP PERFORMANING TRAINERS

It is of utmost importance to consistently monitor the performance of these trainers over time, as their results can be influenced by various factors such as the season and the specific horses they have in their care. Additionally, it is crucial to thoroughly evaluate any runner trained by these trainers that ranks as the top contender in a race. Considering the dynamic nature of racing conditions on the day and gathering additional insights from the mounting yard, such assessments will significantly contribute to identifying a solid advantage over the market.

#### Important note:

- the Betfair Profit on Turnover "POT%" and Profit & Loss "P/L" calculation includes commissions deducted.
- Analysis only factors in rides that had a valid betfair SP, grouped by state.
- Past performance is not an indicator for future performance.
- Further insights can be accessed via <a href="www.rapro.com.au">www.rapro.com.au</a> database platform.



## **JOCKEY/TRAINER COMBO (AUD) - JULY 2023 ANALYSIS**

Last month's jockey/trainer combo's striking a win equal or above 33% when ranked 1 (Top in race) on our Statfreaks AI ratings and returned a positive profit on turnover for the month of July 2023. These combos combined with Statfreaks AI data have outperformed market expectations and were profitable for July 2023.

Rider/Trainer Combo	State	Win Strike	Place Strike	Count	BF WinSP POT% (Flat)
Angela Jones - T J Gollan	QLD	80.0%	100.0%	5	103.9%
Aaron Bullock - Cody Morgan	NSW	80.0%	100.0%	5	79.4%
Jarrod Fry - Tom Dabernig	VIC	60.0%	60.0%	5	96.9%
Austin Galati - K R Mahoney	WA	50.0%	63.0%	8	45.1%
Kyra Yuill - T N Pike	WA	38.0%	63.0%	8	19.3%
Dylan Gibbons - K A Lees	NSW	33.0%	67.0%	6	74.5%
James Oman - T J Gollan	QLD	33.0%	67.0%	6	37.3%

STATEREAKS RATING RACE RANK = 1



TOP PERFORMANING COMBO'S

#### July 2023

These combinations have displayed impressive performance when ranked as the best in a race according to our statfreaks rating, boasting a high success rate in both winning and placing. It is essential to monitor these pairings closely when they are top-rated in a race based on statfreaks data. Additionally, assessing the runner's adaptability to any altering conditions on the day of the race will be crucial, as it could potentially offer a significant market advantage.

#### \*Important note:


- the Betfair Profit on Turnover "POT%" and Profit & Loss "P/L" calculation includes commissions deducted.
- · Analysis only factors in rides that had a valid betfair SP, grouped by state.
- · Past performance is not an indicator for future performance.
- Further insights can be accessed via <a href="www.rapro.com.au">www.rapro.com.au</a> database platform.

## **TRACKING SUMMARY- RIDERS**

			PROFITABLE ON BETFAIR WINSP			
TRACKING	JOCKEY	STATE	May-23	Jun-23	Jul-23	Aug-23
ACTIVE	Aaron Bullock	NSW		1	2	
ACTIVE	Adam Hyeronimus	NSW			1	
ACTIVE	Angela Jones	QLD			1	
ACTIVE	Ashley Butler	QLD			1	
ACTIVE	Ashley Morgan	NSW	1	2	3	
ACTIVE	Ben Allen	VIC	1	2	3	
ACTIVE	Ben Thompson	QLD		1	2	
ACTIVE	Billy Egan	VIC		1	2	
ACTIVE	Carleen Hefel	VIC			1	
ACTIVE	Christian Reith	NSW		1	2	
ACTIVE	Daniel Stackhouse	VIC			1	
ACTIVE	Dean Yendall	VIC	1	2	3	
ACTIVE	Harry Coffey	VIC		1	2	
ACTIVE	James Orman	QLD		1	2	
ACTIVE	Jamie Mott	VIC			1	
ACTIVE	Jarrod Fry	VIC			1	
ACTIVE	Jean Van Overmeire	NSW		1	2	
ACTIVE	Lachlan Neindorf	SA		1	2	
ACTIVE	Ms Linda Meech	VIC	1	2	3	
ACTIVE	Nick Heywood	NSW			1	
ACTIVE	Rhys Mcleod	VIC			1	
ACTIVE	Ryan Maloney	VIC	1	2	3	
ACTIVE	Ryan Maloney	QLD			1	
ACTIVE	Ryan Wiggins	QLD	1	2	3	
ACTIVE	Tyler Schiller	NSW			1	
ACTIVE	William Pike	WA	1	2	3	

Updated rider tracking table active for August 2023.

Green	Profitable, Win Strike 33% or more, 10 or more rides
Blue	Profitable, Win Strike 33% or more, Less than 10 rides
Yellow	No rides that meet statfreaks criteria
Red	Not Profitable and/or Below 33% Win Strike
1,2 or 3	Number of months active in tracking table



## **TRACKING SUMMARY- TRAINERS**

			PROFITABLE ON BETFAIR WINSP			INSP
TRACKING	TRAINER	STATE	May-23	Jun-23	Jul-23	Aug-23
ACTIVE	Annabel Neasham	NSW	1	2	3	
ACTIVE	C J Waller	NSW	1	1	2	
ACTIVE	C Maher & D Eustace	VIC		1	2	
ACTIVE	C Maher & D Eustace	NSW			1	
ACTIVE	D & B Pearce	WA	1	2	3	
ACTIVE	K A Lees	NSW		1	2	
ACTIVE	K R Mahoney	WA			1	
ACTIVE	Patrick Payne	VIC			1	
ACTIVE	R & C Jolly	SA		1	2	
ACTIVE	T J Gollan	QLD			1	
ACTIVE	T N Pike	WA			1	

Updated Trainer tracking table active for August 2023.

Green	Profitable, Win Strike 33% or more, 10 or more rides
Blue	Profitable, Win Strike 33% or more, Less than 10 rides
Yellow	No rides that meet statfreaks criteria
Red	Not Profitable and/or Below 33% Win Strike
1,2 or 3	Number of months active in tracking table



## **TRACKING SUMMARY- RIDER/TRAINER COMBO'S**

			PROFITABLE ON BETFAIR WINSP				
TRACKING	JOCKEY/TRAINER COMBO	STATE	May-23	Jun-23	Jul-23	Aug-23	
ACTIVE	Aaron Bullock - Cody Morgan	NSW			1		
ACTIVE	Angela Jones - T J Gollan	QLD			1		
ACTIVE	Austin Galati - K R Mahoney	WA			1		
ACTIVE	Dylan Gibbons - K A Lees	NSW			1		
ACTIVE	Harry Coffey - C Maher & D Eustace	VIC		1	2		
ACTIVE	Jake Toeroek - R & C Jolly	SA	1	2	3		
ACTIVE	James Orman - T J Gollan	QLD			1		
ACTIVE	Jarrod Fry - Tom Dabernig	VIC			1		
ACTIVE	Jarrod Todd - G Clarke	NT		1	2		
ACTIVE	Jett Stanley - Annabel Neasham	NSW	1	2	3		
ACTIVE	Kyra Yuill - T N Pike	WA			1		
ACTIVE	Lachlan Neindorf - G Richards & D Moyle	SA		1	2		
ACTIVE	Montana Philpot - S W Kendrick	QLD		1	2		
ACTIVE	Ms Simone Altieri - Anthony Barton	WA		1	2		
ACTIVE	Ryan Wiggins - Ricky Vale	QLD	1	2	3		
ACTIVE	William Pike - D & B Pearce	WA	1	2	3		

Updated Rider/Trainer combo tracking table active for August 2023.

Green	Profitable, Win Strike 33% or more, 5 or more rides together
Blue	Profitable, Win Strike 33% or more, Less than 5 rides together
Yellow	No runners that meet statfreaks criteria
Red	Not Profitable and/or Below 33% Win Strike
1,2 or 3	Number of months active in tracking table



# JOCKEY/TRAINER & COMBO UPCOMING

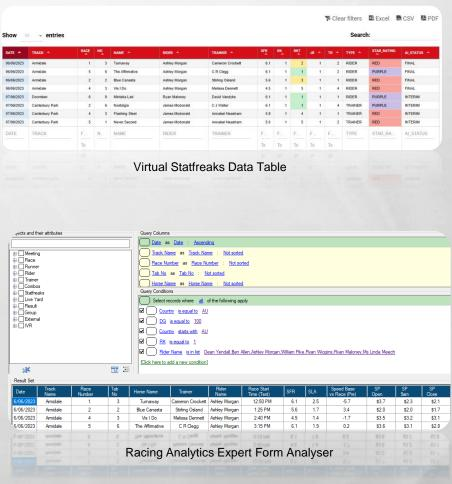
You can obtain a list of upcoming runners daily where statfreaks are tracking the rider/trainer and combos from

✓ The statfreaks membership portal with paid subscription access.

Web link: <a href="https://www.statfreaks.com.au/top-rider-trainer-performers-tracking-upcoming-aus-56522/">www.statfreaks.com.au/top-rider-trainer-performers-tracking-upcoming-aus-56522/</a>

Running an analysis model from the racing analytics – expert form database platform with statfreaks module.

Enquire: www.rapro.com.au/enquiry-form/





## **LAY BETTING – BETFAIR**

Welcome to lay betting, a unique betting strategy on Betfair. Unlike traditional betting where you bet on an outcome to happen, lay betting allows you to bet against an outcome.

In horse racing, when you lay a horse, you're betting it won't win. If any other horse wins, your bet wins. If the horse you laid wins, your bet loses. Essentially, you're acting as the bookmaker.

The odds in lay betting are reverse of traditional betting. For example, if you lay a horse at odds of 4.0 with a \$10 stake, you'll win \$10 if the horse loses. However, if the horse wins, you'll have to pay out \$30. The liability (the amount you could lose) in lay betting can often be more than the amount you stand to win.

In essence, lay betting allows you to profit not only from picking winners, but also from picking losers. It's a valuable tool that, once mastered, can significantly broaden your betting strategy.

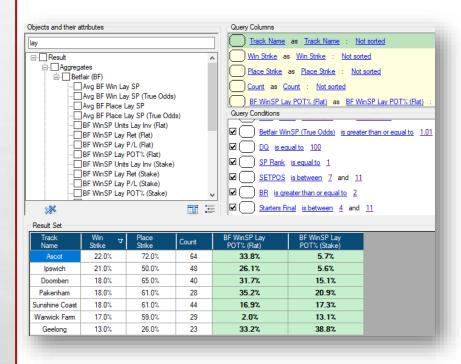


Ready to take the next step? Click here to get started with Lay Betting on Betfair!



## **LAY BETTING - FAVOURITES ANALYSIS**

We've conducted additional research on lay betting, utilizing data from Betfair, and have identified several racecourses where lay bets have historically yielded profits. Our most successful strategy targeted races where our predicted settling position (SET) ranged from 7th to 11th, and the total number of runners in a race was between 4 and 11. This approach demonstrated the most promising outcomes when the barrier rating/rank (BR) was set to 2 or more.



#### Statfreaks Filters

- DQ: 100
- SET: 7 to 11
- RIR: 4 to 11 (Field Size)
- BR: 2 or greater (Barrier Rating)

#### **Market Filters**

· Favorite in Race.

#### Statfreaks Team Additional Notes

For any runner that meets the criteria on this shortlist, we highly recommend conducting additional form analysis, and isolating runners who will be heavily disadvantage on the day due to track bias, and possible caught out wide most of the trip.

#### \*Important note:

- the Betfair Profit on Turnover "POT%" and Profit & Loss "P/L" calculation includes commissions deducted.
- Analysis only factors in rides that had a valid betfair SP
- Past performance is not an indicator for future performance.
- Further insights can be accessed via <a href="www.rapro.com.au">www.rapro.com.au</a> database platform.

Click <u>here</u> to get started with Lay Betting on Betfair!

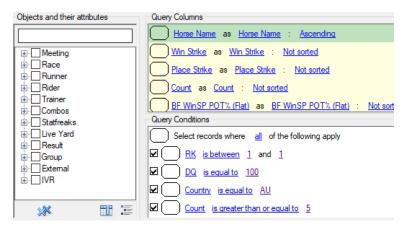


## **WIN BETTING – TOP HORSES RANK = 1**

From 2022 to the present, we have compiled a list of top predicted horses that have demonstrated high strike rates and substantial profitability when ranked (RK) as number 1. If these horses continue to compete, they could be good candidates for black booking, given the consistency they've shown between their forecasted ratings and their actual performances.

Horse Name	Win ▽ Strike	Place Strike	Count	BF WinSP POT% (Flat)	Win POT%
l Am Me	100.0%	100.0%	6	93.3%	86.7%
Shades Of Rose	100.0%	100.0%	6	84.9%	90.0%
Antino	86.0%	100.0%	7	53.1%	48.6%
Go Getaboy	86.0%	100.0%	7	117.9%	114.3%
Rovers Pepper	86.0%	100.0%	7	26.0%	18.6%
Real Danger	83.0%	100.0%	6	339.5%	295.0%
Rogues Point	83.0%	100.0%	6	92.9%	83.3%
Anamoe	80.0%	90.0%	10	54.5%	50.0%
Broad Outlook	80.0%	100.0%	5	279.2%	252.0%
Fear The Wind	80.0%	100.0%	5	73.4%	66.0%
Higher Realm	80.0%	100.0%	5	256.4%	222.0%
Prime Ruler	80.0%	80.0%	5	47.1%	40.0%
Two Ya Got	80.0%	80.0%	5	122.2%	126.0%
Fast Talking	75.0%	88.0%	8	198.5%	175.0%
Dalavin	71.0%	86.0%	7	147.6%	134.3%
Age Of Innocence	67.0%	89.0%	9	75.1%	65.6%
Deep Breath	67.0%	92.0%	12	39.4%	30.0%
Galifianakis	67.0%	100.0%	6	23.2%	23.3%
King Kapa	67.0%	67.0%	6	21.2%	15.0%
Laylow Pluck	67.0%	67.0%	6	140.9%	125.0%
Long Weekend	67.0%	83.0%	6	33.8%	26.7%
Looking For You	67.0%	67.0%	6	94.7%	95.0%
Marocchino	67.0%	83.0%	6	241.5%	238.3%
Prince Of Boom	67.0%	67.0%	6	67.9%	85.0%
Semana	67.0%	83.0%	6	53.5%	51.7%
Yes Dream	67.0%	67.0%	6	99.7%	88.3%

#### **Filters Used:**



#### **Statfreaks Team Additional Notes**

For any runner that meets the criteria on this shortlist, we highly recommend conducting additional form analysis, and isolating runners who settle in their favorable positions and get the right run-in transit.

#### \*Important note:

- the Betfair Profit on Turnover "POT%" and Profit & Loss "P/L" calculation includes commissions deducted.
- Analysis only factors in rides that had a valid betfair SP
- Past performance is not an indicator for future performance.
- Further insights can be accessed via <a href="www.rapro.com.au">www.rapro.com.au</a> database platform.

Click <u>here</u> to get started with Win Betting on Betfair!

NAME	STATE	RUNS	WIN_SR ▼
AH WERE TIGHT	TAS	8	75.0%
MAGISTRATE	QLD	9	66.7%
RING ME	QLD	9	66.7%
SILVER BRUTE	VIC	9	66.7%
UNLEASH COLLINDA	VIC	9	66.7%
FAST MINARDI	TAS	8	62.5%
MAYBE YESTERDAY	VIC	8	62.5%
DEADLY ROOKIE	VIC	10	60.0%
SAMURAI MIND	QLD	12	58.3%
GOOD ODDS RASCAL	QLD	14	57.1%
PRETTY CINDY	QLD	9	55.6%
WINLOCK ALL OVER	QLD	11	54.5%
ALFIE SOLOMON	VIC	8	50.0%
HELLO MIKE	QLD	8	50.0%
HERE WOLFE	QLD	8	50.0%
NYALI KING	VIC	12	50.0%
SAINTLY SAL	VIC	8	50.0%
WALK ON SUNSHINE	QLD	8	50.0%
ADULATE	QLD	11	45.5%
ATOMIC BILL	QLD	9	44.4%
CLUSTER	QLD	9	44.4%
FABS UDON	VIC	9	44.4%
ACTION GIRL	VIC	10	40.0%
CONTRACT	QLD	10	40.0%
LINDENOW PATCH	VIC	10	40.0%
MARLIE ON FIRE	NT	10	40.0%
MINI MINION	VIC	10	40.0%
MINSTREL ADIOS	TAS	10	40.0%
MR BEETS	VIC	10	40.0%
MYSTERY CHILL	VIC	10	40.0%
RAPIDFIRE GIRL	VIC	10	40.0%



## **GREYHOUNDS**— TOP PERFORMERS - 2023

Here's the latest update of greyhounds that have shown strong performance when projected to be among our top 4 ranked runners in a race.

It may be worthwhile to include these runners in your watchlist. Whenever they are scheduled to race, verify whether they appear in our top 4 rankings. If they do, and the market conditions seem favourable, you could potentially leverage a significant advantage.

#### Filters:

- Data Quality = 100
- Ranked In Top 4 of race
- Year 2023.

#### \*Important note:

- Past performance is not an indicator for future performance.
- Any runner that meets this shortlist, we highly recommend conducting additional form analysis.

Discover the power of our Greyhound Racing | Statfreaks service and unlock valuable insights by signing up now!

## **RACING ANALYTICS EXPERT FORM – RACE TARGETING**

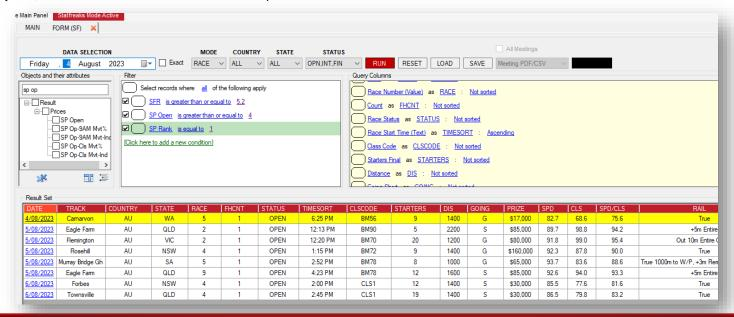


The newest RAPRO update (due for release in September 2023) introduces a thrilling feature that enables us to sift through over 400+ variables to target upcoming races. Once a race is identified, a click will open the form guide for that specific race in a new tab, facilitating a smooth, uninterrupted process from beginning to end

Display and drill into upcoming races that..

- Greater than 5.2+ on statfreaks rating, runner opened at \$4 or more and is currently favourite.
- With only 1 first-up starter, is favourite and rated in top 4
- Where trainers have a larger number of runners covering the field.
- Where prize money is over 70K, and statfreaks rating 5.6+
- Where favourite has drifted or firmed more than 30% since opening
- Predicted to lead horse has best rated rider in race, and currently priced over \$10 on the average fixed price.
- Or simply create your own!

Customize layouts, save with filters and re-load them when required!.





**ENQUIRE NOW** 



## **OUR METHODOLGY**

#### Harnessing the Power of the Racing Analytics Expert Form Database Platform.

Our examination of horse racing data is anchored by the Racing Analytics - Expert Form platform, the Statfreaks plugin, and Betfair's rich historical data.

The Racing Analytics platform is our primary tool for investigating the vast array of data from various races. With it, we scrutinize the performance histories of horses, jockeys, and trainers, and dissect diverse variables.

Statfreaks amplifies our analysis, providing advanced statistical capabilities for pattern recognition and predictive modeling. Betfair's historical data offers a broad base for our exploration, contributing a wealth of information.

For those keen on conducting personal research, the platform is accessible via subscription at <a href="https://www.rapro.com.au">www.rapro.com.au</a>. Here, you can engage directly with the same data environment we utilize for our analysis and discover your own unique insights.

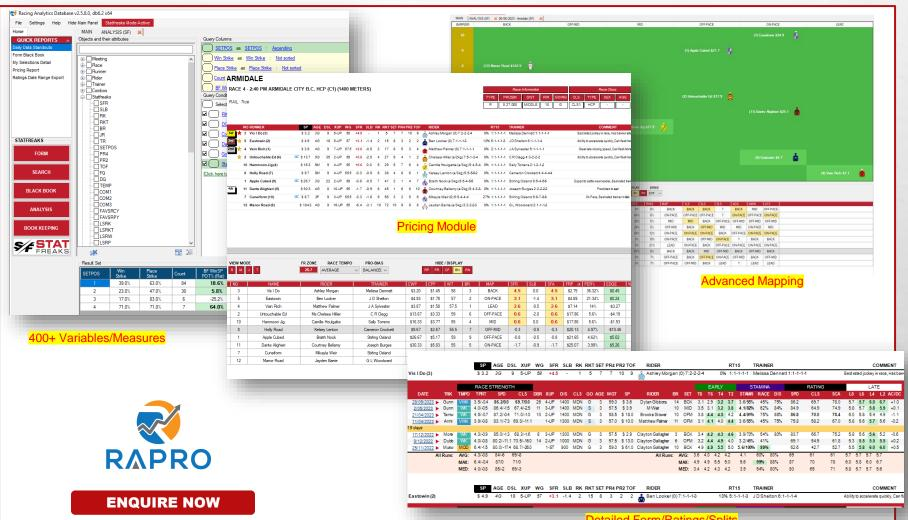


- √ 400+ variables pre and post race.
- ✓ Develop your own historical custom-built models.
- ✓ Transform models into shortlisted contenders for future events.
- ✓ Perform backward simulations using Betfair SP Win/Place/Lay.
- Monitor selections & conduct retrospective analysis.
- Combine Statfreaks AI data with advanced form analysis, mapping, enhanced statistics and race pricing profiles.
- ✓ Speed, Class, \*IVR/Sectional Benchmarking & \*Live Yard

<sup>\*</sup> Additional Paid Addon/Subscription

## **RACING ANALYTICS EXPERT FORM – SF MODULE**





Detailed Form/Ratings/Splits



## CONTACT

We hope you enjoyed our newsletter!

If you would like to request specific analysis to be included in upcoming newsletters, we encourage you to use the web contact form provided below. Your requested analysis may be considered for inclusion in our upcoming newsletters.

WEB: WWW.STATFREAKS.COM.AU/CONTACT/

MAIL: PO BOX 4063 ESSENDON FIELDS, AUSTRALIA, VICTORIA 3041

EMAIL: <a href="mailto:linfo@statfreaks.com.au">lnfo@statfreaks.com.au</a>