

INSIGHTS NEWSLETTER - FEBRUARY 2024



DISCLAIMER

Please note that the information provided in this newsletter regarding historical profit/losses from racing investments is for informational purposes only. It should not be considered as financial or investment advice.

Investing on horse and greyhound racing involves a degree of risk, and past performance is not necessarily indicative of future results. The outcomes of horse races are subject to various factors and uncertainties that can influence the results.

We strongly encourage all readers to exercise caution and to bet responsibly. Set a budget for your betting activities and only wager amounts that you can afford to lose.

Gambling can be addictive, and if you or someone you know is struggling with gambling-related issues, we recommend seeking professional help or contacting relevant support organizations.

By accessing and using the information in this newsletter, you acknowledge that you understand the risks associated with gambling and that you assume full responsibility for any actions you take based on the information provided.

All pages and content within this newsletter are explicitly 18+ only. Gamble Responsibly. Visit www.gamblinghelponline.org.au or call Gambling Help on 1800 858 858.



TABLE OF CONTENTS – THIS EDITION

TITLE	DESCRIPTION
MAIN	 Summary Social Media Top Rated Value Runners Horses (Dec 23 & Jan24) Greyhounds (Dec 23 & Jan24)
HISTORICAL ANALYSIS	S X Profitable Models Worth Following (Horse Racing) Model 1: +6.1 Rated Model 2: +6.1 Weight Rank Model 3: +6.1 Distance Last Start Model 4: +6.1 Jockey Rank Model 5: +6.1 Track Class Last Start Top Rated Statfreaks Greyhounds 2023 – Last Year 2024 – Current
RIDER/TRAINER TRACKING SUMMARY UPDATE	Refreshed/Updated Rider/Trainer Tracking Table. Rider Trainer Combo's
OUR METHODOLOGY	 High level detail with the tools and systems we use to generate analysis and insights. Contact us



SUMMARY

Welcome to the February 2024 edition of the Statfreaks Newsletter. In this issue, we continue to deliver the most insightful, data-driven analysis in horse and greyhound racing.

After a brief hiatus in January 2024 due to the holiday season, this newsletter offers insights from both December 2023 and January 2024. Our primary focus is on historically profitable horse racing models centred around our Statfreaks +6.1 rated runners. We analyse five models, providing key insights and recommendations.

We explore high-value rated runners over the last two months for both horses and greyhounds, identifying top performances in our data that yielded exceptionally good returns on the Betfair Win Starting price. In the greyhound sector, we've updated the list of top-performing runners for 2023 and introduced the 2024 runners.

Additionally, our Jockey, Trainer, and Combo Statfreaks tracking tables have been updated (both on the website and virtual table) and are featured in this month's newsletter. We hope you enjoy this latest issue, filled with exciting insights and actionable models. We're confident you'll find the read as enjoyable as we found compiling it.

Happy Racing!

David Vitali

CEO





FOLLOW STATFRAKS ON SOCIAL FOR DAILY INSIGHTS

X / TWITTER



Statfreaks.com.au (@Stat_Freaks) / X (twitter.com)

https://twitter.com/Stat_Freaks

FACE BOOK



Statfreaks On Facebook

https://www.facebook.com/statfreaks

INSTAGRAM



Statfreaks on Instagram

https://www.instagram.com/stat_freaks/



TOP RATED VALUE RUNNERS – JAN 2024- HORSES

Here's a compilation of top-rated competitors who secured victories at attractive odds.

Date	Track	Race	Runner	SFR	FP	SP Close	SP Op-Cls Mvt%	SP Op-Cls Mvt-Ind	Betfair WinSP	Betfair PlaceSP
29/01/2024	Warwick	4	Doctor Teekay	+4.5	1	\$10.7	46%	DRIFT	\$13.0	\$3.8
11/01/2024	Newcastle	5	In A Step	+5.9	1	\$10.0	-67%	SHORT	\$13.0	\$2.8
16/01/2024	Cranbourne	4	Gunnafly	+5.9	1	\$10.0	17%	DRIFT	\$13.6	\$3.4
1/01/2024	Flemington	5	Dublin Journal	+5.6	1	\$9.5	32%	DRIFT	\$11.5	\$3.1
17/01/2024	Pinjarra	5	Playing Rio	+5.6	1	\$9.0	9%	DRIFT	\$11.6	\$3.0
3/01/2024	Seymour	8	Harmonious Senora	+5.3	1	\$8.8	-33%	SHORT	\$9.2	\$3.6
6/01/2024	Gold Coast	4	Barassi	+6.1	1	\$8.0	29%	DRIFT	\$9.2	\$2.9
15/01/2024	Dubbo	7	Pants On Fire	+4.8	1	\$7.0	-7%	SHORT	\$8.4	\$3.0
27/01/2024	Moonee Valley	1	Socks Nation	+5.3	1	\$7.0	44%	DRIFT	\$9.2	\$1.9
20/01/2024	Kembla Grange	6	Mr Extreme	+5.9	1	\$6.8	0%	HOLD	\$7.3	\$2.6

"Doctor Teekay" on top noted in our ratings and commentary returned nice odds on betfair with \$13 Win, \$3.8 Place.

			RAT	INGS (& RAN	IKS			SFR PREDICTED COMMENTRY		
RUNNERS (8)	SFR	SLB	RK	RKT	SET	W%	P%	COMMENTRY 1	COMMENTRY 2		
1 Doctor Teekay	+4.5	-	1	6	7	24.8%	50.0%	Strong chance today	Has barrier advantage		
3 One Reason	+3.4	-1.1	2	8	6	18.8%	44.0%	Strong chance today			
9 Eye Wanted	+3.0	-0.4	3	10	2	16.6%	41.8%	Best rated jockey in race	Expect to settle near leader		
6 Easy Come	+1.0	-2.0	4	24	4	11.8%	33.8%				
6 Easy Come											

"In A Step" 2nd Top AI Rated at meeting; Model tracked in our comments, Great value on betfair \$13 Win, \$2.8 Place.

		RATI	NGS 8	& RAN	KS			SFR PREDICTED COMMENTA
SFR	SLB	RK	RKT	SET	W%	P%	COMMENTRY 1	COMMENTRY 2
+5.9		1	2	2	32.5%	57.7%	Strong chance today	HWS:32%, MWP:\$4.1
+3.9	-2.0	2	7	1	21.5%	46.7%	Predicted to lead	
+3.6	-0.3	3	8	6	19.9%	45.1%	Best rated jockey in race	
+2.3	-1.3	4	17	3	14.7%	38.3%		On Pace
					14,7%			On Pace
	+5.9 +3.9 +3.6 +2.3	\$FR \$LB +5.9 - +3.9 -2.0 +3.6 -0.3	SFR SLB RK +5.9 - 1 +3.9 -2.0 2 +3.6 -0.3 3 +2.3 -1.3 4	SFR SLB RK RKT +5.9 - 1 2 +3.9 -2.0 2 7 +3.6 -0.3 3 8 +2.3 -1.3 4 17	SFR SLB RK RKT SET +5.9 - 1 2 2 +3.9 -2.0 2 7 1 +3.6 -0.3 3 8 6 +2.3 -1.3 4 17 3	+5.9 - 1 2 2 32.5% +3.9 -2.0 2 7 1 21.5% +3.6 -0.3 3 8 6 19.9% +2.3 -1.3 4 17 3 14.7%	SFR SLB RK RKT SET W% P% +5.9 - 1 2 2 2.25% 57.7% +3.9 -2.0 2 7 1 21.5% 46.7% +3.6 -0.3 3 8 6 19.9% 45.1% +2.3 -1.3 4 17 3 14.7% 38.3%	SFR SLB RK RKT SET W% P% COMMENTRY 1 +5.9 -1 1 2 32.5% 57.7% Strong chance today +3.9 -2.0 2 7 1 21.5% 46.7% Predicted to lead +3.6 -0.3 3 8 6 19.9% 45.1% Best rated jockey in race +2.3 -1.3 4 17 3 14.7% 38.3%

- Analysis only factors in rides that had a valid betfair SP
- · Past performance is not an indicator for future performance.
- Further insights can be accessed via www.rapro.com.au database platform and www.statfreaks.com.au



TOP RATED VALUE RUNNERS – DEC 2023- HORSES

Here's a compilation of top-rated competitors who secured victories at attractive odds.

Date	Track	Race	Runner	SFR	FP	SP Close	SP Op-Cls Mvt%	SP Op-Cls Mvt-Ind	Betfair WinSP	Betfair PlaceSP
27/12/2023	Geraldton	2	The Collector	+3.7	1	\$18.3	11%	DRIFT	\$22.3	\$5.3
23/12/2023	Randwick	10	Robusto	+4.5	1	\$12.0	14%	DRIFT	\$16.2	\$3.7
23/12/2023	Wyong	4	Everyone's A Star	+5.3	1	\$10.0	32%	DRIFT	\$14.0	\$3.1
16/12/2023	Caulfield	10	Boldinho	+5.3	1	\$9.2	-36%	SHORT	\$11.5	\$3.8
14/12/2023	Kyneton	7	Piiink Beauty	+6.1	1	\$9.0	13%	DRIFT	\$11.1	\$3.5
29/12/2023	Hobart	8	Ashy Boy	+5.9	1	\$8.2	21%	DRIFT	\$9.6	\$2.7
23/12/2023	Randwick	4	Cripps Tonite	+5.3	1	\$8.2	24%	DRIFT	\$8.1	\$3.4
31/12/2023	Nowra	3	Epaullo Creed	+4.9	1	\$8.0	38%	DRIFT	\$10.4	\$2.4
12/12/2023	Wagga Riverside	5	Fifty Carats	+5.0	1	\$7.8	-28%	SHORT	\$10.3	\$2.5
9/12/2023	Toowoomba	2	Most Dazzling	+5.6	1	\$7.7	13%	DRIFT	\$8.2	\$2.6

"The Collector" provided great value on the Betfair Win \$22.3 and Place \$5.3, value noted in our pre-race commentary

		RATING	S & RAN	SFR PREDICTED COMMENTRY	
RUNNERS (16)	SFR SLB	RK R	(T SET	W% P%	COMMENTRY 2
3 The Collector	+3.7 -	1	9 5	20.4% 45.6%	HWS:28%, MWP:\$4.6
1 Hillside Horace	+3.4 -0.3	2 1	0 11	18.8% 44.0%	Great late closing speed
5 Navy Sun	+3.3 -0.1	3 1	5 4	18.2% 43.4%	
2 Makes The Cut	+3.2 -0.1	4 1	6 9	17.7% 42.9%	
2 Makes The Cut	+3.2 -0.1	4 1		17.7% 42.9%	

"Robusto" had strong pre-race commentary and was marked in our pre-race model strike rates, providing great value on Betfair, Win \$16.2, Place, \$3.7

					INGS	& RAN	KS			SFR PREDICTED COMMENTRY
	RUNNERS (15)	SFR	SLB	RK	RKT	SET	W%	P%	COMMENTRY 1	COMMENTRY 2
★_	3 Robusto	+4.5	-	- 1	7	7	24.8%	50.0%	Strong chance today	HWS:28%, MWP:\$4.6
*	2 Danaustar	+3.6	-0.9	2	12	3	19.9%	45.1%		HWS:32%, MWP:\$4.1
*	6 Testator Silens	+3.2	-0.4	3	17	8	17.7%	42.9%		Great late closing speed
*	10 Ceolwulf	+2.8	-0.4	4	20	2	15.8%	40.7%		Expect to settle near leader
		+2.8	-0.4	4						

- Analysis only factors in rides that had a valid betfair SP
- Past performance is not an indicator for future performance.
- · Further insights can be accessed via www.rapro.com.au database platform and www.statfreaks.com.au



TOP RATED VALUE RUNNERS — JAN 2024- GREYHOUNDS

Here's a compilation of top-rated competitors who secured victories at attractive odds.

DATE	TRACK	RACE	DISTANCE	NAME	вох	SFR	RKT	FP	AVGSP	BFSP
20/01/2024	The Meadows	3	525	SURFS UP	2	+4.7	1	1	\$ 8.1	\$10.5
26/01/2024	Traralgon	12	350	KATONI	1	+4.5	2	1	\$ 6.8	\$10.0
9/01/2024	Horsham	6	485	JUST A BREW	1	+3.6	8	1	\$ 7.3	\$ 8.2
11/01/2024	Albion Park	2	520	SMART HOUDINI	2	+4.1	5	1	\$ 7.2	\$ 7.4
24/01/2024	Bendigo	12	425	SPELLMAN	8	+3.6	7	1	\$ 5.8	\$ 7.2
22/01/2024	Traralgon	4	395	BLUE CHASER	1	+3.8	7	1	\$ 5.1	\$ 5.6
5/01/2024	Bendigo	6	500	KERATIN	2	+4.3	2	1	\$ 4.3	\$ 5.0
16/01/2024	Horsham	9	485	ALLEY OOP	1	+3.8	1	1	\$ 5.7	\$ 4.6
27/01/2024	The Meadows	3	525	BREAKDOWN	2	+3.4	8	1	\$ 4.0	\$ 4.5
31/01/2024	Bendigo	10	425	MILLS FOR THREE	8	+4.2	2	1	\$ 4.1	\$ 4.5

"Surfs Up" had great early speed and +3.1 Lengths advantage, great value on Betfair SP



"Katoni" Purple Star Runner, Best at meeting, Great value on Betfair SP \$12.



- · Analysis only factors in rides that had a valid betfair SP
- Past performance is not an indicator for future performance.
- RK = 1, RKT between 1 and 8
- · Further insights can be accessed via www.rapro.com.au database platform and www.statfreaks.com.au



TOP RATED VALUE RUNNERS – DEC 2023- GREYHOUNDS

Here's a compilation of top-rated competitors from last month who secured victories at attractive odds.

DATE	TRACK	RACE	DISTANCE	NAME	вох	SFR	RKT	FΡ	AVGSP	BFSP
21/12/2023	Angle Park	3	730	SPRINGVALE REX	1	+3.9	6	1	\$ 6.4	\$8.0
23/12/2023	Ipswich	10	431	BUNDY CHELLE	1	+3.8	8	1	\$ 6.7	\$7.4
18/12/2023	Traralgon	7	450	DR UNITED	8	+4.0	2	1	\$ 6.6	\$7.1
17/12/2023	Healesville	9	350	BUSHMANS PRAYER	1	+4.4	2	1	\$ 5.8	\$7.0
23/12/2023	The Meadows	7	525	KANJI WACO	1	+4.2	3	1	\$ 6.1	\$6.8
27/12/2023	The Meadows	12	525	INTER SPARKLE	1	+3.6	1	1	\$ 5.2	\$5.9
9/12/2023	The Gardens	10	515	BLIND AMBITION	2	+3.7	8	1	\$ 4.8	\$5.7
20/12/2023	Bendigo	10	425	MARGOT	8	+4.3	2	1	\$ 4.6	\$5.6
11/12/2023	Ballarat	4	390	TERRIFIC KEITH	8	+4.3	1	1	\$ 5.0	\$5.3
9/12/2023	Ballarat	8	450	MARGOT	2	+4.1	1	1	\$ 4.7	\$5.1

"Springvale Rex" with a strong pre-race SFR rating of +3.9, In Top 8 on the day returned \$8 on Betfair SP

"Bundy Chelle" Red Star runner +3.8 SFR returned \$7.4 Betfair SP.

				RATINGS & RANKS				COMMENT				
EARLY SPEED	NO	NAME	вх	ES	ESR	ECI	SFR	RK	RKT	W%	P%	
	8	RING ME	8	+0.8	-1		+3.4	2	9	29.7%	67.0%	Strong early speed +0.8
	7	MUKALI	7	+0.1	4		+1.9	4	24	21.5%	55.1%	
	9	KENZO FERNANDO	6	-0.2	6	-	-3.5	8	78	6.6%	29.4%	Chance may collide early with inside runner
	5	KEEP YOU POSTED	5	+0.0	5		-2.8	6	71	7.9%	31.9%	
	4	BUILDING SUCCESS	4	-0.9	8	-	-2.6	5	69	8.2%	32.3%	Chance may collide early with inside runner
	3	STARDUST DREAMS	3	-0.8	7		-2.9	7	72	7.8%	31.6%	
	₹	COCKNEY SPARROW	2	+0.3	3	-	+2.5	3	18	24.5%	61.0%	Possible interference with inside ruunner.
	1	BUNDY CHELLE	1	+0.7	2		+3.8	1	5	32.6%	70.3%	Optimum box, SFR +3.8 lengths advantage

- Analysis only factors in rides that had a valid betfair SP
- Past performance is not an indicator for future performance.
- RK = 1, RKT between 1 and 8
- Further insights can be accessed via www.rapro.com.au database platform and www.statfreaks.com.au



LAY BETTING — BETFAIR

Welcome to lay betting, a unique betting strategy on Betfair. Unlike traditional betting where you bet on an outcome to happen, lay betting allows you to bet against an outcome.

In horse racing, when you lay a horse, you're betting it won't win. If any other horse wins, your bet wins. If the horse you laid wins, your bet loses. Essentially, you're acting as the bookmaker.

The odds in lay betting are reverse of traditional betting. For example, if you lay a horse at odds of 4.0 with a \$10 stake, you'll win \$10 if the horse loses. However, if the horse wins, you'll have to pay out \$30. The liability (the amount you could lose) in lay betting can often be more than the amount you stand to win.

In essence, lay betting allows you to profit not only from picking winners, but also from picking losers. It's a valuable tool that, once mastered, can significantly broaden your betting strategy.



Ready to take the next step? Click here to get started with Lay Betting on Betfair!



HISTORICAL PROFITABLE MODELS



5 X PROFITABLE HISTORICAL MODELS - HORSES.

In this edition of our monthly newsletter, we spotlight our top-performing Statfreaks runners with a rating of +6.1.

Over the years, these runners have consistently outperformed the market in various aspects, and we're excited to share several key models related to this rating. These models serve as a valuable shortlist, offering significant benefits to your investment portfolio.

We begin by examining +6.1 rated runners on good tracks. Next, we delve into the performance of these runners in historical contexts, considering factors such as weight ranking, changes in distance from their last start, jockey rankings, and changes in track class from their last race.

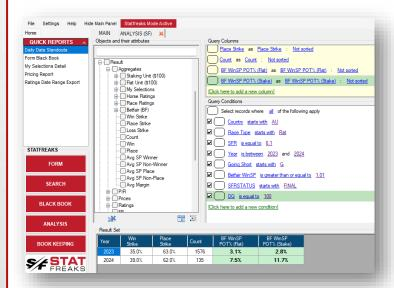
As we present the results from each model, we highlight and analyse clear, impactful insights, especially in relation to market price movements and provide recommendations on how to effectively utilize each models.

- the Betfair Profit on Turnover "POT%" and Profit & Loss "P/L" calculation includes commissions deducted.
- Analysis only factors in rides that had a valid betfair SP
- · Past performance is not an indicator for future performance.
- Further insights can be accessed via www.rapro.com.au database platform.



+6.1 - STATFREAKS RATED - MODEL 1

First model up is a simple filter on our Top Rated **+6.1** Rated runners, on the Betfair Win SP (Commission factored in). Targeted on "Good" Tracks, Flat Races only with Data Quality equal to 100%. Races in FINAL status mode (Rating published after 10.30AM Melbourne time)



Following This Model/Recommendation:

Shortlist the **+6.1** runners and further performing form analysis, factor in with live data such as mounting yard analysis can further improve the strike rate and value.

Data Indicates that most of these runners shorten in price, so possible taking an early price on the exchange may also further provide value.



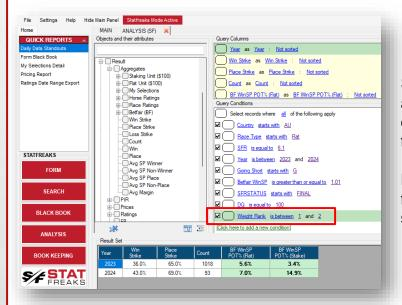
SP Op-Cls Mvt-Ind	Win Strike	Place Strike	Count	BF WinSP POT% (Flat)	BF WinSP POT% (Stake)
DRIFT	25.0%	53.0%	554	-2.9%	1.2%
HOLD	34.0%	71.0%	76	-14.3%	-14.0%
SHORT	41.0%	67.0%	1081	7.9%	5.5%

- the Betfair Profit on Turnover "POT%" and Profit & Loss "P/L" calculation includes commissions deducted.
- Analysis only factors in rides that had a valid betfair SP
- Past performance is not an indicator for future performance.
- Further insights can be accessed via www.rapro.com.au database platform.



+6.1, WEIGHT RANK - STATFREAKS RATED — MODEL 2

Drilling Down further from our first model, we cross reference it against the rank of horses carrying weight in a race, where the Top weighted horses equals 1, 2nd Top weighted equals 2, etc. Good Tracks.



Following This Model/Recommendation:

Shortlist the **+6.1** runners, then check the horse's weight against all other horse's weights in a race. If it's carrying the Top weight, or 2nd Top Weight then consider shortlisting and conducting further analysis.

Different from model 1, with the weight rank filter value can be found with runners that drift in price. Note, that shorting horses still carrying a higher strike rate and historical positive return.



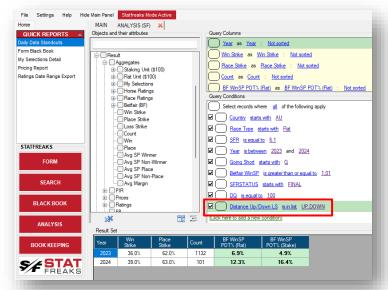
SP Op-Cls Mvt-Ind	Win Strike	Place Strike	Count	BF WinSP POT% (Flat)	BF WinSP POT% (Stake)
DRIFT	26.0%	53.0%	378	3.4%	6.3%
HOLD	33.0%	74.0%	54	-23.4%	-20.3%
SHORT	43.0%	71.0%	679	9.3%	5.9%

- the Betfair Profit on Turnover "POT%" and Profit & Loss "P/L" calculation includes commissions deducted.
- Analysis only factors in rides that had a valid betfair SP
- Past performance is not an indicator for future performance.
- Further insights can be accessed via www.rapro.com.au database platform.



+6.1, UP/DOWN DISTANCE - STATFREAKS RATED — MODEL 3

This model filters our +6.1 runners on good track with horses that are "UP or DOWN" in distance from there last start. Good Tracks.

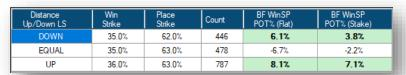


Following This Model/Recommendation:

Shortlist the **+6.1** runners, then isolate the ones that are **UP** or **DOWN** in trip from there last start.

Excluding the ones that are "EQUAL" in distance as historically there does not seem to be value in the price available, despite the win strike rate remaining consistent against UP and DOWN.

It's important to further consider live market intel such as mounting yard and any other key factors on the day.



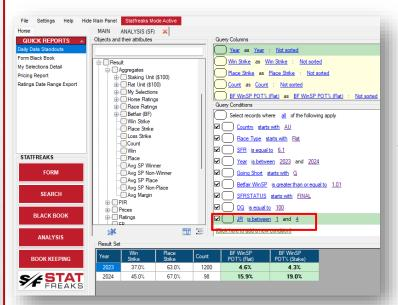
SP Op-Cls Mvt-Ind	Win Strike	Place Strike	Count	BF WinSP POT% (Flat)	BF WinSP POT% (Stake)
DRIFT	27.0%	54.0%	414	6.6%	10.4%
HOLD	30.0%	70.0%	53	-22.4%	-22.3%
SHORT	41.0%	66.0%	766	9.8%	6.3%

- · the Betfair Profit on Turnover "POT%" and Profit & Loss "P/L" calculation includes commissions deducted.
- Analysis only factors in rides that had a valid betfair SP
- Past performance is not an indicator for future performance.
- Further insights can be accessed via www.rapro.com.au database platform.



+6.1, JOCKEY RANK- STATFREAKS RATED — MODEL 4

This model isolate the Statfreaks Jockey Rank (1-4) against SFR +6.1 Rated runners on Good Tracks.



Following This Model/Recommendation:

Shortlist the **+6.1** runners, isolating the ones with our Jockey Rank between 1 and 4.

This model is very clear, most of these shortlisted runners shorten in price. Therefore, finding them early may be advantageous, as historically there is still strong value in the market with the Win Price available.



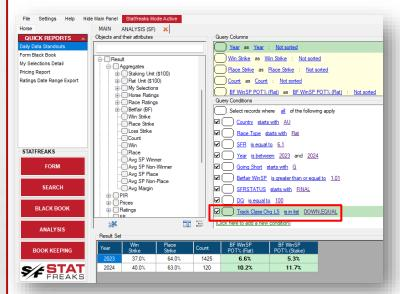
SP Op-Cls Mvt-Ind	Win Strike	Place Strike	Count	BF WinSP POT% (Flat)	BF WinSP POT% (Stake)
DRIFT	26.0%	54.0%	413	-5.9%	2.1%
HOLD	35.0%	74.0%	57	-21.7%	-16.1%
SHORT	44.0%	68.0%	828	13.0%	8.0%

- · the Betfair Profit on Turnover "POT%" and Profit & Loss "P/L" calculation includes commissions deducted.
- Analysis only factors in rides that had a valid betfair SP
- Past performance is not an indicator for future performance.
- Further insights can be accessed via www.rapro.com.au database platform.



+6.1, TRACK CLASS - STATFREAKS RATED — MODEL 5

This model isolate the Statfreaks Jockey Rank (1-4) against SFR +6.1 Rated runners on Good Tracks.



Following This Model/Recommendation:

Shortlist the **+6.1** runners, isolate runner that last start are coming from the same or down in track class (Metro, Provincial, Country).

It's clear that runner racing up in Track Class have a relatively poor strike rate in comparison to the ones Down or Equal.

Most value is found around the runner that are shortening in price, with some small value in the drifting runners.



SP Op-Cls Mvt-Ind	Win Strike	Place Strike	Count	BF WinSP POT% (Flat)	BF WinSP POT% (Stake)
DRIFT	26.0%	55.0%	492	2.2%	5.2%
HOLD	33.0%	70.0%	69	-14.5%	-15.4%
SHORT	42.0%	68.0%	984	10.7%	7.4%

*Important note:

Chg LS

EQUAL

· the Betfair Profit on Turnover "POT%" and Profit & Loss "P/L" calculation includes commissions deducted.

9.4%

6.3%

-28.7%

8.5%

5.1%

-21.4%

Count

295

1250

Analysis only factors in rides that had a valid betfair SP

40.0%

36.0%

23.0%

- Past performance is not an indicator for future performance.
- Further insights can be accessed via www.rapro.com.au database platform.

67.0%

63.0%

51.0%



UNLOCK EXCLUSIVE ACCESS TO TOP RATED RUNNERS

Elevate your selection strategy with our VIP Horse Racing Intel. Subscribers gain unparalleled insights with:

- Daily SFR Rating Reports
- Comprehensive CSV Data Files
- Advanced Statistical Data Tables
- Exclusive Jockey Stats Profiles
- Daily Standout Reports

Subscribe Now for VIP Access & Back Data

Dive deeper into horse racing analytics and secure your edge in the market. Visit <u>Statfreaks VIP Access</u> to start your subscription.

SUBSCRIBE HERE



Make informed decisions with Statfreaks – where data meets strategy.



TOP PERFORMING DATA GREYHOUNDS



NAME WIN_SR STATE RUNS **DENVER JOY** NSW 100.0% VIC 75.0% KATONI 60.0% IM PFAKIN OLD VIC 50.0% **BOMB MURT** VIC 50.0% DESMONDE 4 50.0% FARMOR ELECTED OLD FLED THE SCENE VIC 50.0% INTO OBSCURITY VIC 50.0% 50.0% NANGAR LUCY OLD 4 PRESS START VIC 50.0% 50.0% SPOILER ALERT VIC 50.0% TATTOOED VIC 7IPPY WIFSMAN VIC 4 50.0%

VIC

VIC

OLD

BLUE CHASER

INFRA BANG BANG

MAGICAL CYNDIE

GREYHOUNDS— TOP PERFORMERS - 2024

Here's the latest update of greyhounds that have shown strong performance when projected to be among our top 4 ranked runners in a race.

It may be worthwhile to include these runners in your watchlist. Whenever they are scheduled to race, verify whether they appear in our top 4 rankings. If they do, and the market conditions seem favourable, you could potentially leverage a significant advantage.

Filters:

40.0%

40.0%

40.0%

- ➤ Data Quality = 100
- Ranked In Top 4 of race
- > Year 2024

*Important note:

- Past performance is not an indicator for future performance.
- Any runner that meets this shortlist, we highly recommend conducting additional form analysis.

Discover the power of our Greyhound Racing | Statfreaks service and unlock valuable insights by signing up now!

NAME	STATE	RUNS	WIN_SR ▼
ALPHA ZULU	VIC	10	70.0%
SILVER BRUTE	VIC	13	69.2%
CRACKERJACK BULL	VIC	11	63.6%
GOT ATTITUDE	VIC	11	63.6%
YOUR COLOUR ROOM	VIC	11	63.6%
COMMON STEP	VIC	10	60.0%
RICKY BOBBY RIOT	VIC	10	60.0%
AH WERE TIGHT	TAS	12	58.3%
MAYBE YESTERDAY	VIC	12	58.3%
UNLEASH COLLINDA	VIC	16	56.3%
GOT RHYTHM	VIC	11	54.5%
LEKTRA HECKLER	VIC	11	54.5%
MATRIX BALE	VIC	11	54.5%
PENNYS LAD	NT	11	54.5%
ROJO DIAMOND	TAS	11	54.5%
BROWSING ABOUT	TAS	15	53.3%
MAGISTRATE	QLD	15	53.3%
GOOD ODDS RASCAL	QLD	19	52.6%
APRIL CRUISER	TAS	12	50.0%
BLAZER TRAIL	VIC	10	50.0%
COOL BLUE STAR	VIC	12	50.0%
DEADLY ROOKIE	VIC	12	50.0%
EVERY FOUR YEARS	VIC	12	50.0%
ISLES ENTITY	VIC	14	50.0%
PACIFIC HOLLY	QLD	12	50.0%
SMART HOUDINI	QLD	10	50.0%
SPRING BOOROWA	QLD	14	50.0%
THREE TRIES	QLD	10	50.0%
TIM ZOO	VIC	10	50.0%
WYNBURN BLONDIE	TAS	12	50.0%
NYALI KING	VIC	15	46.7%



GREYHOUNDS— TOP PERFORMERS - 2023

Here's the latest update of greyhounds that have shown strong performance when projected to be among our top 4 ranked runners in a race.

It may be worthwhile to include these runners in your watchlist. Whenever they are scheduled to race, verify whether they appear in our top 4 rankings. If they do, and the market conditions seem favourable, you could potentially leverage a significant advantage.

Filters:

- Data Quality = 100
- Ranked In Top 4 of race
- > Year 2023

*Important note:

- Past performance is not an indicator for future performance.
- Any runner that meets this shortlist, we highly recommend conducting additional form analysis.

Discover the power of our Greyhound Racing | Statfreaks service and unlock valuable insights by signing up now!



UNLOCK EXCLUSIVE ACCESS TO TOP RATED RUNNERS

Elevate Your Greyhound Racing Strategy

Unlock the full potential of your greyhound racing analysis with our VIP Access:

- Exclusive Statfreaks Rating Reports
- In-depth Statistical Data Tables
- Daily "Top Rated" Runners Highlights
- Access to Advanced Analytics and Insights
- Plus, One Month Back Data for New Subscribers

Get VIP Access Today and Transform Your Approach Visit <u>Statfreaks Greyhound Racing VIP Access</u> for more details and subscription options.

SUBSCRIBE HERE

Your next level of greyhound racing analysis starts here.





JOCKEY/TRAINER REVIEW PROCESS

At the end of each month, we identify the top jockeys and trainers based on our detailed data analysis. These are individuals who have consistently demonstrated exceptional strike rate performance and contributed to profitable outcomes when ranked high on our statfreaks ratings. When a rider/trainer or combo has dropped out of market performance for more than 3 months rolling, they are removed from the tracking table.

You can access a list of top race ranked upcoming runners daily where statfreaks are tracking the rider/trainer and combos from

Web link: www.statfreaks.com.au/top-rider-trainer-performers-tracking-upcoming-aus-56522/

*Requires a valid daily or month subscription

The following sections will present the completed analysis for the past 3 months rolling and provide an update on the tracking table system.

JOCKEY'S (AUD)

The below table display's riders that had a win strike rate equal or above 33% when ranked 1 (Top in race) on our Statfreaks AI ratings and returned a positive profit on turnover over the past 3-months rolling.

These riders are currently in form, and have returned a positive return on investment with the betfair win starting price, and commission factored in.

November 1st, 2023 to January 31st, 2024

STATFREAKS TRACKING TABLE					
TRACKING	JOCKEY	3-Month SR%	BETFAIR POT%-3 - MONTH (FLAT BETTING)		
ACTIVE	Jason Collett	54%	69%		
ACTIVE	Emily Lang	50%	52%		
ACTIVE	Clayton Gallagher	50%	51%		
ACTIVE	William Pike	46%	19%		
ACTIVE	Jag Guthmann-Chester	46%	29%		
ACTIVE	Ashley Butler	45%	1%		
ACTIVE	Alysha Collett	43%	26%		
ACTIVE	Anna Roper	41%	58%		
ACTIVE	Clint Johnston-Porter	41%	29%		
ACTIVE	Fred W Kersley	41%	41%		
ACTIVE	Jean Van Overmeire	41%	0%		
ACTIVE	James Mcdonald	39%	11%		
ACTIVE	Kayla Crowther	39%	10%		
ACTIVE	Jordan Childs	38%	16%		
ACTIVE	Mitchell Bell	38%	3%		
ACTIVE	Jye Mcneil	36%	40%		
ACTIVE	Blake Shinn	35%	10%		
ACTIVE	Justin Stanley	35%	9%		
ACTIVE	Dom Tourneur	33%	36%		
ACTIVE	John Allen	33%	32%		

- the Betfair Profit on Turnover "POT%" and Profit & Loss "P/L" calculation includes commissions deducted.
- Minimum 20 rides.
- Past performance is not an indicator for future performance.
- Further insights can be accessed via <u>www.rapro.com.au</u> database platform.



TRAINER'S (AUD)

The below table display's trainer's that had a win strike rate equal or above 33% when ranked 1 (Top in race) on our Statfreaks AI ratings and returned a positive profit on turnover over the past 3-months rolling.

These trainers are currently in form and their runners are lining up with our top race rank rides. They have returned a positive return on investment with the betfair win starting price, and commission factored in.

November 1st, 2023 to January 31st, 2024

STATFREAKS TRACKING TABLE						
TRACKING	TRAINER	3-Month SR%	BETFAIR POT%-3 - MONTH (FLAT BETTING)			
ACTIVE	David Vandyke	43%	31%			
ACTIVE	A & S Freedman	43%	5%			
ACTIVE	R L Heathcote	42%	3%			
ACTIVE	G J Stevenson	41%	45%			
ACTIVE	G Clarke	41%	15%			
ACTIVE	N D Parnham	40%	40%			
ACTIVE	G Waterhouse & A Bott	39%	4%			
ACTIVE	Matthew Dunn	38%	31%			
ACTIVE	T J Gollan	36%	2%			
ACTIVE	R & C Jolly	36%	22%			
ACTIVE	D R Harrison	35%	7%			
ACTIVE	Bjorn Baker	35%	4%			
ACTIVE	D & B Pearce	35%	6%			
ACTIVE	Annabel Neasham	34%	5%			

- the Betfair Profit on Turnover "POT%" and Profit & Loss "P/L" calculation includes commissions deducted.
- Minimum 20 Runners.
- Past performance is not an indicator for future performance.
- Further insights can be accessed via <u>www.rapro.com.au</u> database platform.

COMBO - RIDER/TRAINER'S (AUD)

The below table display's combo's that had a win strike rate equal or above 33% when ranked 1 (Top in race) on our Statfreaks AI ratings and returned a positive profit on turnover over the past 3-months rolling.

These combos are currently in form together, and have returned a positive return on investment with the betfair win starting price, and commission factored in.

November 1st, 2023 to January 31st, 2024

STATFREAKS TRACKING TABLE						
TRACKING	TRAINER	3-Month SR%	BETFAIR POT%-3 - MONTH (FLAT BETTING)			
ACTIVE	James Mcdonald - C J Waller	70%	140%			
ACTIVE	Jordan Childs - Symon Wilde	50%	27%			
ACTIVE	William Pike - G & A Williams	47%	11%			
ACTIVE	Angela Jones - T J Gollan	46%	69%			
ACTIVE	James Orman - T J Gollan	46%	20%			
ACTIVE	Jarrod Todd - G Clarke	44%	32%			
ACTIVE	Clint Johnston-Porter - A G Durrant	43%	19%			
ACTIVE	Clayton Gallagher - Brett Robb	40%	85%			
ACTIVE	Tim Clark - G Waterhouse & A Bott	40%	10%			
ACTIVE	Harry Coffey - T & C McEvoy	40%	19%			
ACTIVE	Tommy Berry - C J Waller	40%	120%			
ACTIVE	Jake Toeroek - R & C Jolly	38%	53%			
ACTIVE	Miss Codi Jordan - G J Stevenson	36%	29%			

- the Betfair Profit on Turnover "POT%" and Profit & Loss "P/L" calculation includes commissions deducted.
- Minimum 10 rides.
- Past performance is not an indicator for future performance.
- Further insights can be accessed via <u>www.rapro.com.au</u> database platform.

JOCKEY/TRAINER & COMBO UPCOMING

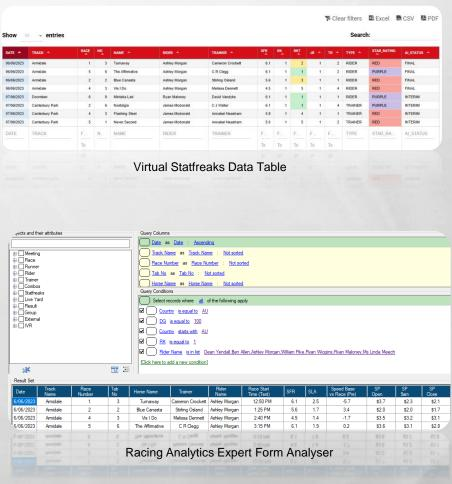
You can obtain a list of upcoming runners daily where statfreaks are tracking the rider/trainer and combos from

✓ The statfreaks membership portal with paid subscription access.

Web link: www.statfreaks.com.au/top-rider-trainer-performers-tracking-upcoming-aus-56522/

Running an analysis model from the racing analytics – expert form database platform with statfreaks module.

Enquire: www.rapro.com.au/enquiry-form/





OUR METHODOLGY

Harnessing the Power of the Racing Analytics Expert Form Database Platform.

Our examination of horse racing data is anchored by the Racing Analytics - Expert Form platform, the Statfreaks plugin, and Betfair's rich historical data.

The Racing Analytics platform is our primary tool for investigating the vast array of data from various races. With it, we scrutinize the performance histories of horses, jockeys, and trainers, and dissect diverse variables.

Statfreaks amplifies our analysis, providing advanced statistical capabilities for pattern recognition and predictive modeling. Betfair's historical data offers a broad base for our exploration, contributing a wealth of information.

For those keen on conducting personal research, the platform is accessible via subscription at www.rapro.com.au. Here, you can engage directly with the same data environment we utilize for our analysis and discover your own unique insights.



- ✓ 500+ variables pre and post race.
- ✓ Develop your own historical custom-built models.
- ✓ Transform models into shortlisted contenders for future events.
- ✓ Perform backward simulations using Betfair SP Win/Place/Lay.
- ✓ Monitor selections & conduct retrospective analysis.
- Combine Statfreaks AI data with advanced form analysis, mapping, enhanced statistics and race pricing profiles.
- ✓ Speed, Class, *IVR/Sectional Benchmarking & *Live Yard

^{*} Additional Paid Addon/Subscription

RACING ANALYTICS— BACKWARDS SIMULATION



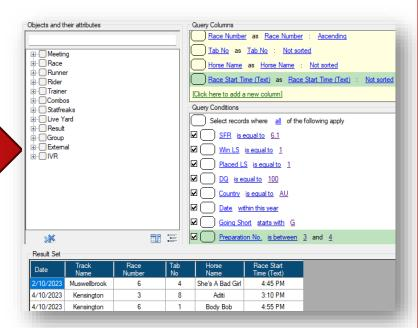
The RAPRO Expert Form Module lets you create and refine your own models. By exploring pre-race factors, you can develop historical models, then use them for upcoming events to find potential investments efficiently.

CONVERT

Objects and their attributes ⊞- Runner ■ Rider . ☐ Trainer Combos ⊞- Live Yard Select records where all of the following apply - Result SFR is equal to 6.1 . Group Placed LS is equal to 1 DQ is equal to 100 Country is equal to AU Date within this year Going Short starts with G **XX** Preparation No. is between 3 and 4 Result Set 32.0% 19 41.0% 22 4.5% 11.7% 25.2% 2023 18.0% -35.5% 55.0%

HISTORICAL

UPCOMING



Require more info?

27.4%

28.1%

22.8%

-35.0%

15.3%

22.4%

18.5%

6.0%

ENQUIRE NOW



2023

2023

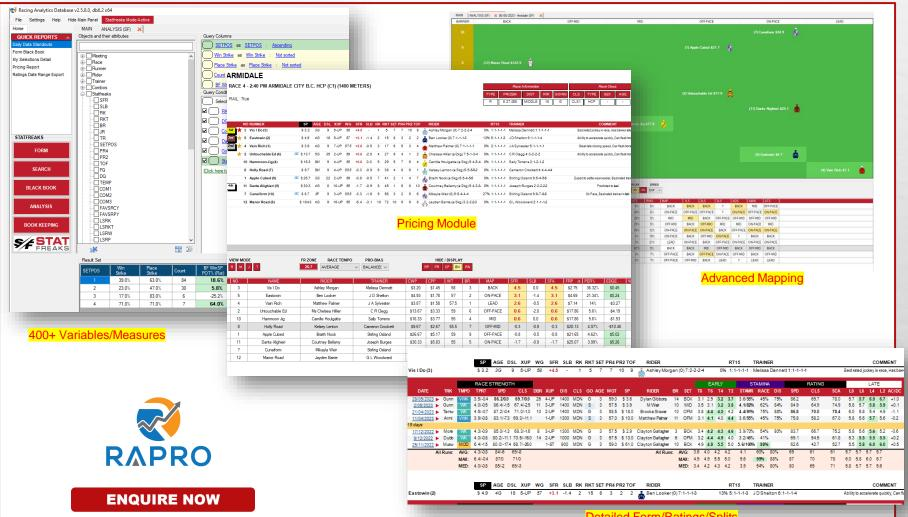
2023

36.0%

71.0%

RACING ANALYTICS EXPERT FORM – SF MODULE





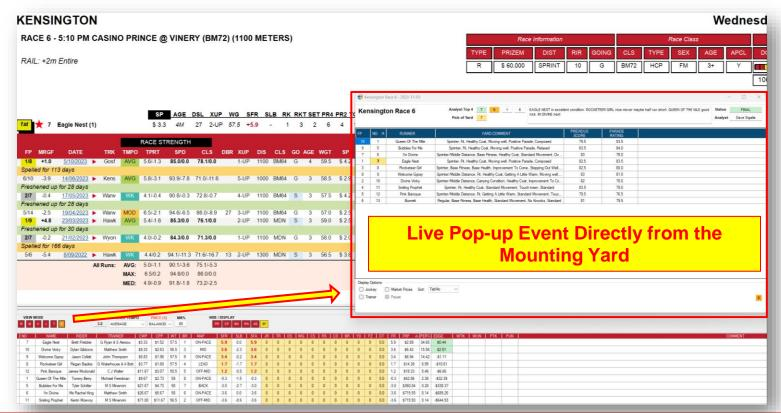
Detailed Form/Ratings/Splits

RACING ANALYTICS - SF + LIVE YARD



Get the latest insights from "Racing Analytics" with live, runner-by-runner analysis direct from the mounting yard. Our expert analysts provide in-depth profiles on each horse, focusing on key characteristics that matter. Our advanced algorithms then translate these insights into an essential yard rating.

Enjoy features like live commentary, automatic updates, and top picks for the yard — all with a primary focus on VIC/NSW Metro main events. Elevate your race day experience with concise, expert analysis delivered straight to your newsletter.





Require more info?

ENQUIRE NOW



CONTACT

We hope you enjoyed our newsletter!

If you would like to request specific analysis to be included in upcoming newsletters, we encourage you to use the web contact form provided below. Your requested analysis may be considered for inclusion in our upcoming newsletters.

WEB: WWW.STATFREAKS.COM.AU/CONTACT/

MAIL: PO BOX 4063 ESSENDON FIELDS, AUSTRALIA, VICTORIA 3041

EMAIL: lnfo@statfreaks.com.au