



DISCLAIMER

Please note that the information provided in this newsletter regarding historical profit/losses from racing investments is for informational purposes only. It should not be considered as financial or investment advice.

Investing on horse and greyhound racing involves a degree of risk, and past performance is not necessarily indicative of future results. The outcomes of horse races are subject to various factors and uncertainties that can influence the results.

We strongly encourage all readers to exercise caution and to bet responsibly. Set a budget for your betting activities and only wager amounts that you can afford to lose.

Gambling can be addictive, and if you or someone you know is struggling with gambling-related issues, we recommend seeking professional help or contacting relevant support organizations.

By accessing and using the information in this newsletter, you acknowledge that you understand the risks associated with gambling and that you assume full responsibility for any actions you take based on the information provided.

All pages and content within this newsletter are explicitly 18+ only. Gamble Responsibly. Visit www.gamblinghelponline.org.au or call Gambling Help on 1800 858 858.



TABLE OF CONTENTS – THIS EDITION

TITLE	DESCRIPTION
MAIN	 Summary Social Media Top Rated Value Runners Horses (March 2024) Greyhounds (March 2024) Betfair Learning – Lay Betting
HISTORICAL ANALYSIS	 Historically Profitable Statfreaks Variable Analysis - Horse Racing Lay Bet Betfair Models Model 1: June 2023 – Ipswich Lay Model Update Model 2: Ascot WA – Lay Model Model 3: Rosehill NSW – Lay Model Model 4: Sprint Races – Lay Model Model 5: Sprint Races – Lay Model v2 Position in Run – Leading Tracks Betfair Learning – In-Play Betting Top Rated Statfreaks Greyhounds 2024 – Current
RIDER/TRAINER TRACKING SUMMARY UPDATE	Refreshed/Updated Rider/Trainer Tracking Table. Rider Trainer Combo's
OUR METHODOLOGY	 High level detail with the tools and systems we use to generate analysis and insights. Contact us



SUMMARY

April 2024 Welcomes You to the Statfreaks Newsletter

Join us this month as we explore the captivating universe of horse and greyhound racing, guided by our distinctive, analytics-based methodology that consistently offers value to our audience.

Highlighting Value: March 2024's Elite Performers

This issue features an in-depth analysis of March 2024's most notable competitors. Our focus is on the highest-rated participants in both horse and greyhound racing that presented remarkable value at the Betfair Starting Price (SP), surpassing the average fixed market price. By reviewing past performances, we aim to provide our readers with insights into trends and opportunities that could impact their future picks

Lay Betting: Sprint Models in Horse Racing

We spotlight lay betting strategies using Betfair's lay Starting Price. Leveraging the Racing Analytics Expert Form Platform, along with the Statfreaks add-on module, we've conducted retrospective analyses on various variables to uncover historical profitability. This approach can help to identify and shortlist potential runners for future investment opportunities.

Greyhound Stars of 2024: A Statfreaks Ratings Overview

Dedicated to our greyhound racing followers, this segment showcases the highest-rated greyhounds of 2024, according to Statfreaks. These top contenders are worth watching and might be the secret to unlocking successful investment strategies.

Monitoring Mastery: Updated Rider/Trainer/Combo Data Table

We've refreshed our extensive Rider/Trainer/Combo data table, available to our members in a user-friendly digital data table, featuring information on forthcoming runners. This essential tool aims to equip our community with the latest in data-driven selection strategies.

Our dedication to offering the most thorough and incisive analysis in the racing sector remains unwavering. We trust that the deep insights provided in this issue will lead you toward thrilling and rewarding racing adventures.

Happy Racing!

David Vitali CEO





FOLLOW STATFRAKS ON SOCIAL FOR DAILY INSIGHTS

X / TWITTER



Statfreaks.com.au (@Stat_Freaks) / X (twitter.com)

https://twitter.com/Stat_Freaks

FACE BOOK



Statfreaks On Facebook

https://www.facebook.com/statfreaks

INSTAGRAM



Statfreaks on Instagram

https://www.instagram.com/stat_freaks/



TOP RATED VALUE RUNNERS – MARCH 2024- HORSES

Here's a compilation of top-rated competitors who secured victories at attractive odds.

Date	Track	Race	Runner	SFR	FP	SP Close	SP Op-Cls Mvt%	SP Op-Cls Mvt-Ind	Betfair WinSP	Betfair PlaceSP
6/03/2024	Sandown Hillside	7	Scissor Step	+5.6	1	\$8.8	3%	DRIFT	\$11.6	\$2.6
10/03/2024	Stony Creek	5	Bay Wave	+5.9	1	\$8.7	25%	DRIFT	\$10.3	\$3.2
22/03/2024	Mount Gambier	7	Thrill Kill	+4.9	1	\$7.5	24%	DRIFT	\$9.2	\$2.7
23/03/2024	Benalla	7	Arachidi	+5.0	1	\$6.8	40%	DRIFT	\$6.6	\$2.3
6/03/2024	Sandown Hillside	6	Son Of Solly	+5.9	1	\$6.7	24%	DRIFT	\$8.5	\$2.7
17/03/2024	Swan Hill	6	Apache Gunship	+5.0	1	\$6.7	46%	DRIFT	\$8.7	\$2.3
13/03/2024	Caulfield Heath	5	In Her Stride	+6.1	1	\$6.5	-12%	SHORT	\$7.8	\$3.0
29/03/2024	Launceston	2	Sushi Express	+5.3	1	\$6.5	0%	HOLD	\$8.5	\$2.5
31/03/2024	Penola	8	Chiq Magnet	+5.3	1	\$6.3	10%	DRIFT	\$7.8	\$2.6
17/03/2024	Swan Hill	7	Vic Reel	+6.1	1	\$6.2	42%	DRIFT	\$7.2	\$2.6

"Scissor Step" was on top in our pre-race StatFreaks ranking and delivered outstanding returns on Betfair, achieving a win of \$11.6 and a place of \$2.6

				RAT	INGS	& RAN	IKS			SFR PREDICTED COMMENTRY	
	RUNNERS (6)	SFR	SLB	RK	RKT	SET	W%	P%	COMMENTRY 1	COMMENTRY 2	COMMENTRY 3
*	1 Scissor Step	+5.6		- 1	3	3	30.9%	56.1%	Strong chance today	HWS:36%, MWP:\$3.6	Strong in our data models
*	7 Pantelone	+4.1	-1.5	2	7	1	22.6%	47.8%	Predicted to lead	Has barrier advantage	Best rated trainer in field
*	Perilous Fighter	+1.8	-2.3	3	17	2	13.5%	36.6%		Expect to settle near leader	
	5 Oracle Son	-1.2	-3.0	4	37	6	6.9%	24.2%			
	4 Chester Warrior	-2.7	-1.5	5	47	4	4.3%	15.6%			
	9 Speedtail	-5.0	-2.3	6	65	5	1.8%	8.3%			
) Speedal				65		1.8%	8.2%			

"Bay Wave" was predicted by the StatFreaks AI to be among the top three contenders at the meeting, delivering excellent value with a return of \$10.3 for the win and \$3.2 for the place on Betfair.

			RAT	NGS	& RAN	IKS		SFR PREDICTED COMMENTRY
RUNNERS (10)	SFR	SLB	RK	RKT	SET	W%	P%	COMMENTRY 1 COMMENTRY 2 COMMENTRY 3
★ 1 Bay Wave	+5.9	-	1	3	2	32.5%	57.7%	Expect to settle near leader
★ 6 Sleeping Tiger	+3.1	-2.8	2	15	8	17.1%	42.3%	
★ 3 Jumping Power Two	+2.8	-0.3	3	22	1	15.8%	40.7%	Predicted to lead
2 Hazard A Guess	+1.2	-1.6	4	28	3	12.2%	34.5%	On Pace
♣ 2 Hazard A Guess	+1.2	-1.6		28	- 2	12.2%	34.5%	On Page

- · Analysis only factors in rides that had a valid betfair SP
- · Past performance is not an indicator for future performance.
- Further insights can be accessed via www.statfreaks.com.au



TOP RATED VALUE RUNNERS – MARCH 2023- GREYHOUNDS

Here's a compilation of top-rated competitors from last month who secured victories at attractive odds.

DATE	TRACK	RACE	DISTANCE	NAME	вох	SFR	RKT	FP	AVGSP	BFSP
5/03/2024	Shepparton	9	390	ORIENTAL EMERALD	6	+4.6	2	1	\$ 19.7	\$20.3
20/03/2024	Ballarat	8	450	ASTON CORNES	2	+4.2	3	1	\$ 10.9	\$16.0
1/03/2024	Healesville	8	350	TRIPLE CROSS	8	+4.0	5	1	\$ 14.3	\$15.0
28/03/2024	Warrnambool	3	390	LETS WIN OLLIE	8	+3.9	8	1	\$ 6.6	\$ 9.5
8/03/2024	Traralgon	12	350	SWEET CHEVELLE	3	+3.8	4	1	\$ 7.2	\$ 9.4
4/03/2024	Ballarat	2	390	RUNWAY	1	+4.0	3	1	\$ 8.2	\$ 9.0
28/03/2024	Warrnambool	5	450	STARS HOPE	2	+4.0	5	1	\$ 5.3	\$ 7.9
14/03/2024	Sandown Park	6	515	PAYING DIVIDENDS	2	+4.5	3	1	\$ 5.2	\$ 7.4
5/03/2024	Shepparton	7	390	JUICE	2	+4.3	4	1	\$ 5.2	\$ 6.3
17/03/2024	Healesville	7	300	DESTRUCTIVELY	8	+4.8	1	1	\$ 5.7	\$ 6.2

"Oriental Emerald" from box 6 provided great value, ranked in the Top 2 of the meeting, returned \$20.28 on Betfair SP.

"Aston Cornes" Red Star runner +4.2 SFR returned \$16 Betfair SP.



- Analysis only factors in rides that had a valid betfair SP
- · Past performance is not an indicator for future performance.
- RK = 1, RKT between 1 and 8
- · Further insights can be accessed via www.rapro.com.au database platform and www.statfreaks.com.au

RACING ANALYTICS EXPERT FORM – MAP PROFILING



The RAPRO Expert Form Module leverages sophisticated statistical analysis to enhance your speed map refinement process. This tool enables you to identify key characteristics of horses and their riders. For instance, it allows you to assess a horse's performance based on its barrier group start, pinpoint optimal positioning for settling during a race, and correlate these insights with the conditions that best suit the rider's strengths.



Displaying "AU" Statistics Only.

Calculated using data between 2023 to 2024 racing seasons, only valid data points, others excluded. Edge values calculated with a historical win average price.



ON-PACE/LEADER

	SETTLE POSITIONS								
	LEAD	ON-PACE	OFF-PACE	MID	OFF-MID	BACK			
WIN	33%	20%	100%	100%					
TOP 3	33%	60%	100%	100%					
RC	3	10	2	1	0	0			

	BARRIER GROUPS							
	1-3	4-7	8-12	13-16	17-24			
WIN	67%	27%	50%					
TOP 3	67%	64%	50%					
RC	3	11	2	0	0			

Calculated using valid data points, others excluded

1	/IEW MODE	VIEW	RRAT RACE TEMPO	PRICE	(S) I	ИК% Т(OP H	IIDE / DISPL	AY	SPD	(S) MA	P			
F R	M V J T	Y HORSE V	3.6 AVERAGE	BALAN	CEI ~	100	4 RP	PR CP	BN RN AS	BF EXP	· -	~			
NO	NAME	RIDER	TRAINER	CWP	CPP	BR	HT3	RWS	MAP Δ	1LS	2LS	3LS	ADS	AWN	AT3
12	Raging Monkey	Ms Laura Lafferty	L E Robertson	\$167.67	\$23.67	1	71%	18%	LEAD	LEAD	LEAD	ON-PACE	ON-PACE	ON-PACE	LEAD
7	Nasraawy	Wiremu Pinn	Gavin Bedggood	\$12.33	\$3.03	4	29%	18%	ON-PACE	ON-PACE	OFF-PACE	ON-PACE	OFF-PACE	ON-PACE	OFF-PACE
1	Viviane	Damian Lane	Mathew Ellerton	\$3.07	\$1.40	9	60%	20%	ON-PACE	LEAD	OFF-PACE	ON-PACE	ON-PACE	OFF-PACE	ON-PACE
2	Rattle And Bang	Sheridan Clarke	D Binaisse	\$15.67	\$3.57	3	40%	7%	ON-PACE	LEAD	ON-PACE	ON-PACE	ON-PACE	LEAD	LEAD
10	Northemero	Daniel Stackhouse	D J Mccarthy	\$69.67	\$11.33	2	75%	14%	OFF-PACE	MID	BACK	OFF-PACE	BACK	MID	OFF-MID
11	Port Albert	Billy Egan	Nick Ryan	\$8.83	\$2.43	10	0%	16%	OFF-PACE	MID	OFF-MID	OFF-PACE	OFF-MID	BACK	MID
3	Extreme Flight	Blake Shinn	A & S Freedman	\$11.00	\$2.80	6	20%	11%	OFF-MID	OFF-MID	OFF-MID	OFF-PACE	?	BACK	BACK
4	Fire	Jye Mcneil	M, W & J Hawkes	\$2.93	\$1.38	8	0%	6%	OFF-MID	ON-PACE	BACK	OFF-PACE	OFF-PACE	ON-PACE	ON-PACE
13	Starz Barwon	Michael Dee	David Brideoake & Matt Jenkins	\$19.33	\$4.07	7	50%	8%	OFF-MID	OFF-PACE	MID	BACK	OFF-MID	OFF-MID	BACK
8	Amegdul	Craig Williams	D J Mccarthy	\$9.17	\$2.50	5	43%	7%	BACK	OFF-MID	BACK	MID	BACK	OFF-MID	OFF-MID



ENQUIRE NOW



LAY BETTING — BETFAIR

Welcome to lay betting, a unique betting strategy on Betfair. Unlike traditional betting where you bet on an outcome to happen, lay betting allows you to bet against an outcome.

In horse racing, when you lay a horse, you're betting it won't win. If any other horse wins, your bet wins. If the horse you laid wins, your bet loses. Essentially, you're acting as the bookmaker.

The odds in lay betting are reverse of traditional betting. For example, if you lay a horse at odds of 4.0 with a \$10 stake, you'll win \$10 if the horse loses. However, if the horse wins, you'll have to pay out \$30. The liability (the amount you could lose) in lay betting can often be more than the amount you stand to win.

In essence, lay betting is a valuable tool that, once mastered, can significantly broaden your betting strategy.




Ready to take the next step? Click here to get started with Lay Betting on Betfair!



LAY BETTING – BETFAIR LEARNING

Discover key strategies in lay betting with Betfair Australia's insightful video, featuring expert insights from Pro Punter Shane Ciurleo and host Tom Haylock in the second episode of their Education series. It's a must-watch for bettors looking to deepen their understanding and enhance their approach to lay betting.





Lay Back With Betfair | Lay Betting | Betfair Hub

Ready to take the next step? Click here to get started with Lay Betting on Betfair!

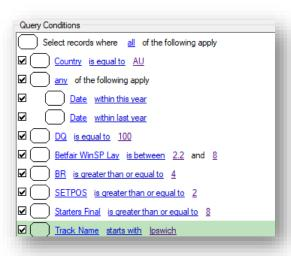


HISTORICAL PROFITABLE MODELS



LAY BETTING - MODEL AT IPSWICH "JUNE 2023 MODEL"

Initially featured in our 2023 Statfreaks newsletter, we revisit this model in April's 2024 edition, showcasing its continued success in lay betting on Betfair through staking or flat betting at the SP. Kicking off 2024 with a promising 11.3% profit on turnover for flat lay betting, despite a 1% increase in win strike rate since 2023, the model demonstrates significant potential. Should it maintain its current performance trajectory throughout the year, it distinguishes itself as an exceptional model to consider following closely.



Year	Win Strike	Place Strike	Count	BF WinSP Lay POT% (Flat)	BF WinSP Lay POT% (Stake)
2023	17.0%	45.0%	116	6.5%	10.7%
2024	18.0%	68.0%	28	11.3%	6.8%

Statfreaks Team Notes

For runners on this shortlist, we recommend further form analysis, especially for those likely to encounter a wide track position. When multiple runners qualify, prioritize the one expected to face a tougher transit, possibly being pushed wide and exerting extra effort, which could impact its performance.

- · the Betfair Profit on Turnover "POT%" and Profit & Loss "P/L" calculation includes commissions deducted.
- Analysis only factors in rides that had a valid betfair SP
- Past performance is not an indicator for future performance.
- Further insights can be accessed via www.rapro.com.au database platform.



LAY BETTING - MODEL AT ASCOT

Utilizing the Ipswich model as a benchmark, we conducted further analysis using identical filtering criteria to identify additional tracks with historical profitability. The Ascot track in Western Australia emerged as a noteworthy candidate, demonstrating significant historical profitability and meriting continued observation for its strong performance.

Select records where <u>all</u> of the following apply
☑ Country is equal to AU
☑ any of the following apply
Date within this year
Date within last year
DQ is equal to 100
☑ Betfair WinSP Lay is between 2.2 and 8
☑ BR is greater than or equal to 4
☑ SETPOS is greater than or equal to 2
☑ Starters Final is greater than or equal to 8
✓ <u>Track Name</u> starts with Ascot

Year	Win Strike	Place Strike	Count	BF WinSP Lay POT% (Flat)	BF WinSP Lay POT% (Stake)
2023	14.0%	48.0%	190	17.6%	21.8%
2024	20.0%	39.0%	54	0.2%	0.8%

Statfreaks Team Notes

For runners on this shortlist, we recommend further form analysis, especially for those likely to encounter a wide track position. When multiple runners qualify, prioritize the one expected to face a tougher transit, possibly being pushed wide and exerting extra effort, which could impact its performance.

- the Betfair Profit on Turnover "POT%" and Profit & Loss "P/L" calculation includes commissions deducted.
- Analysis only factors in rides that had a valid betfair SP
- Past performance is not an indicator for future performance.
- Further insights can be accessed via www.rapro.com.au database platform.



LAY BETTING - MODEL AT ROSEHILL

Further building on the Ipswich model and after examining various other venues, our third analysis highlighted Rosehill Gardens in New South Wales. Like the previous models, Rosehill Gardens showcased considerable historical profitability, employing the same model settings alongside Betfair lay Starting Prices. This discovery confirms its potential, making it another track worth keeping under surveillance for its impressive performance.

Select records where all of the following apply
☑ Country is equal to AU
☑ any of the following apply
Date within this year
Date within last year
DQ is equal to 100
☑ Betfair WinSP Lay is between 2.2 and 8
☑ BR is greater than or equal to 4
☑ SETPOS is greater than or equal to 2
☑ Starters Final is greater than or equal to 8
☑ Track Name starts with Rosehill

Year	Win Strike	Place Strike	Count	BF WinSP Lay POT% (Flat)	BF WinSP Lay POT% (Stake)
2023	16.0%	50.0%	103	17.2%	14.9%
2024	9.0%	27.0%	33	50.5%	43.2%

Statfreaks Team Notes

For runners on this shortlist, we recommend further form analysis, especially for those likely to encounter a wide track position. When multiple runners qualify, prioritize the one expected to face a tougher transit, possibly being pushed wide and exerting extra effort, which could impact its performance.

- the Betfair Profit on Turnover "POT%" and Profit & Loss "P/L" calculation includes commissions deducted.
- Analysis only factors in rides that had a valid betfair SP
- Past performance is not an indicator for future performance.
- Further insights can be accessed via www.rapro.com.au database platform.



LAY BETTING - MODEL SPRINT RACES

Concentrating on sprint-type races, we have identified specific filters where runners risk being positioned too far back during the settling phase, potentially leaving them insufficient time to close the gap and secure a win. By profiling these runners and conducting retrospective analysis, we've uncovered profitability through our predicted settle position variable (SETPOS). The results are detailed below

Query Conditions				
Select records where <u>all</u> of the following apply				
☑ Country is equal to AU				
☑ any of the following apply				
Date within this year				
☑ Date within last year				
DQ is equal to 100				
Betfair WinSP Lay is between 2.2 and 8				
Starters Final is greater than or equal to 8				
☑ Distance Text starts with SPRINT				
SETPOS is greater than or equal to 13				

Year	Win Strike	Place Strike	Count	BF WinSP Lay POT% (Flat)	BF WinSP Lay POT% (Stake)
2023	15.0%	49.0%	119	17.1%	17.1%
2024	10.0%	48.0%	29	20.6%	37.5%

Statfreaks Team Notes

For runners on this shortlist, we recommend further form analysis, especially for those likely to encounter a wide track position. When multiple runners qualify, prioritize the one expected to face a tougher transit, possibly being pushed wide and exerting extra effort, which could impact its performance.

Sprint races are 1250m or less.

- · the Betfair Profit on Turnover "POT%" and Profit & Loss "P/L" calculation includes commissions deducted.
- · Analysis only factors in rides that had a valid betfair SP
- Past performance is not an indicator for future performance.
- Further insights can be accessed via www.rapro.com.au database platform.



LAY BETTING - MODEL SPRINT RACES - V2

Keeping focus on the sprint-type races, we have analysed another model version that incorporates the barrier rating (BR) and (PR2), the predicted position of the horse at the 200m mark. This model variation, which also applies filters exclusively for races on "Good" tracks, allows for a refined analysis of runners at risk of being too far back during the settling phase, potentially lacking the time to catch up for a win. By analysing these specific conditions and profiling runners accordingly, our updated approach has identified profitable opportunities through our predicted settle position variable (SETPOS). Below are the updated results.

☑ Date within this year
Date within last year
☑ DQ is equal to 100
■ Betfair WinSP Lay is between 2.2 and 8
☑ Starters Final is greater than or equal to 8
☑ <u>Distance Text</u> starts with <u>SPRINT</u>
☑ SETPOS is greater than or equal to 8
PR2 is greater than or equal to 4
☑ Going Short starts with G
☑ BR is between 1 and 2

Year	Win Strike	Place Strike	Count	BF WinSP Lay POT% (Flat)	BF WinSP Lay POT% (Stake)
2023	18.0%	48.0%	456	3.6%	6.0%
2024	15.0%	50.0%	149	15.1%	19.7%

Statfreaks Team Notes

For runners on this shortlist, we recommend further form analysis, especially for those likely to encounter a wide track position. When multiple runners qualify, prioritize the one expected to face a tougher transit, possibly being pushed wide and exerting extra effort, which could impact its performance.

Sprint races are 1250m or less.

- · the Betfair Profit on Turnover "POT%" and Profit & Loss "P/L" calculation includes commissions deducted.
- Analysis only factors in rides that had a valid betfair SP
- Past performance is not an indicator for future performance.
- Further insights can be accessed via www.rapro.com.au database platform.



UNLOCK EXCLUSIVE ACCESS TO TOP RATED RUNNERS

Elevate your selection strategy with our VIP Horse Racing Intel. Subscribers gain unparalleled insights with:

- Daily SFR Rating Reports
- Comprehensive CSV Data Files
- Advanced Statistical Data Tables
- Exclusive Jockey Stats Profiles
- Daily Standout Reports

Subscribe Now for VIP Access & Back Data

Dive deeper into horse racing analytics and secure your edge in the market. Visit <u>Statfreaks VIP Access</u> to start your subscription.

SUBSCRIBE HERE



Make informed decisions with Statfreaks – where data meets strategy.



POSITION IN RUN LEADING TRACKS



POSITION IN RUN-TOP TRACKS LEADING

Featured in this slide is an examination of win strike rates across various tracks for horse racing in Australia with a win strike rate over equal or greater than 30% since 2022 to current and a focus on the performance of horses leading at the 800-meter point. This information is invaluable for anyone engaged in in-play betting on betfair, as it sheds light on the pivotal role of early leads in race results. By incorporating these findings into your betting approach, you stand to gain a strategic advantage based on proven trends and patterns from past races

Track Name	Win Strike ∇	7 Place Strike
Gatton	37.0%	62.0%
Fannie Bay	36.0%	59.0%
Moonee Valley	35.0%	58.0%
Albany	34.0%	59.0%
lpswich	33.0%	60.0%
Rockhampton	33.0%	56.0%
Cranboume	32.0%	60.0%
Tamworth	32.0%	58.0%
Gold Coast Poly	31.0%	64.0%
Kensington	31.0%	54.0%
Wyong	31.0%	55.0%
Kalgoorlie	30.0%	57.0%
Pioneer Park	30.0%	53.0%

Betfair In-Play Scenario

Let's take Gatton track as an example. With a win strike rate of 37%, this implies horses leading at the 800m mark win approximately 37 out of every 100 races. Converting this into betting odds gives us about \$2.70 (1 divided by 0.37). If you can find in-play odds greater than \$2.70 for a horse leading at Gatton, you've identified value. This edge over the market can be a guide to make smarter in-play decisions with potentially higher returns.

- the Betfair Profit on Turnover "POT%" and Profit & Loss "P/L" calculation includes commissions deducted.
- Analysis only factors in rides that had a valid betfair SP
- Past performance is not an indicator for future performance.
- Further insights can be accessed via www.rapro.com.au database platform.



IN PLAY BETTING – BETFAIR LEARNING

Betfair in-play betting is a feature that allows users to place bets on sporting events as they are happening, offering the chance to make decisions based on live action rather than predicting outcomes before the event starts.



Lay Back With Betfair | In-Play Betting & Trading | Betfair Hub

- In-play betting allows real-time wagers as events unfold.
- Look for the green light or tick to know when in-play betting is available.
- In-play offers odds from \$1.01 to \$1000.00, capturing dramatic shifts in the event.
- It's a chance to observe momentum before betting, useful in horse and harness racing.
- Provides opportunities for trading by combining back and lay bets.
- In-play status and odds change with the live dynamics of the event.



Ready to take the next step? Click here to get started with In-Play Betting on Betfair!



TOP PERFORMING DATA GREYHOUNDS

NAME	STATE	RUNS	WIN_SR
AUNT VIRGINIA	VIC	4	100.0%
DENVER JOY	NSW	4	100.0%
POWER OUT	VIC	4	100.0%
ROCK THE WOK	VIC	4	100.0%
ASTON CORNES	VIC	6	83.3%
SPARKLING ROSE	VIC	6	83.3%
URIEL BALE	VIC	5	80.0%
DEALER	TAS	4	75.0%
DEWANA GEM	TAS	4	75.0%
DR ZEPHER	VIC	4	75.0%
GOT THE LOT	VIC	4	75.0%
GUNAI BOLD	VIC	4	75.0%
HARDEN UP JOHNNY	TAS	4	75.0%
IM FLAT OUT	NT	4	75.0%
LAKEVIEW EMILY	VIC	4	75.0%
MIA MIRACLE	QLD	4	75.0%
MOCK FISH	VIC	4	75.0%
QUEST FOR PACE	VIC	4	75.0%
SEARCH HISTORY	VIC	4	75.0%
SEVEN SINNERS	QLD	4	75.0%
TYPHOON CAMERON	VIC	4	75.0%
VOGUE ROGUE	QLD	4	75.0%
WRONG BIAS	VIC	4	75.0%
TATTOOED	VIC	6	66.7%
CRUISING DEBBIE	VIC	5	60.0%
DAZZLING STAR	QLD	5	60.0%
JUNGCELYON	QLD	5	60.0%
SHORT AND STUMPY	VIC	5	60.0%
STAR OF VENUS	TAS	5	60.0%
TOMMY TEQUILA	VIC	5	60.0%
UMBERTO	VIC	5	60.0%



GREYHOUNDS— TOP PERFORMERS - 2024

Here's the latest update of greyhounds that have shown strong performance when projected to be among our top 4 ranked runners in a race.

It may be worthwhile to include these runners in your watchlist. Whenever they are scheduled to race, verify whether they appear in our top 4 rankings. If they do, and the market conditions seem favourable, you could potentially leverage a significant advantage.

Filters:

- ➤ Data Quality = 100
- Ranked In Top 4 of race
- > Year 2024

*Important note:

- Past performance is not an indicator for future performance.
- Any runner that meets this shortlist, we highly recommend conducting additional form analysis.

Discover the power of our Greyhound Racing | Statfreaks service and unlock valuable insights by signing up now!



UNLOCK EXCLUSIVE ACCESS TO TOP RATED RUNNERS

Elevate Your Greyhound Racing Strategy

Unlock the full potential of your greyhound racing analysis with our VIP Access:

- Exclusive Statfreaks Rating Reports
- In-depth Statistical Data Tables
- Daily "Top Rated" Runners Highlights
- Access to Advanced Analytics and Insights
- Plus, One Month Back Data for New Subscribers

Get VIP Access Today and Transform Your Approach Visit <u>Statfreaks Greyhound Racing VIP Access</u> for more details and subscription options.

SUBSCRIBE HERE

Your next level of greyhound racing analysis starts here.





JOCKEY/TRAINER REVIEW PROCESS

At the end of each month, we identify the top jockeys and trainers based on our detailed data analysis. These are individuals who have consistently demonstrated exceptional strike rate performance and contributed to profitable outcomes when ranked high on our statfreaks ratings. When a rider/trainer or combo has dropped out of market performance for more than 3 months rolling, they are removed from the tracking table.

You can access a list of top race ranked upcoming runners daily where statfreaks are tracking the rider/trainer and combos from

Web link: www.statfreaks.com.au/top-rider-trainer-performers-tracking-upcoming-aus-56522/

*Requires a valid daily or month subscription

The following sections will present the completed analysis for the past 3 months rolling and provide an update on the tracking table system.

JOCKEY'S (AUD)

The below table display's riders that had a win strike rate equal or above 33% when ranked 1 (Top in race) on our Statfreaks AI ratings and returned a positive profit on turnover over the past 3-months rolling.

These riders are currently in form, and have returned a positive return on investment with the betfair win starting price, and commission factored in.

January 1st ,2024 to March 30, 2024

STATFREAKS TRACKING TABLE					
TRACKING	JOCKEY	3-Month SR%	BETFAIR POT%-3 - MONTH (FLAT BETTING)		
ACTIVE	James Mcdonald	49%	37%		
ACTIVE	Tim Clark	44%	13%		
ACTIVE	Danny Beasley	44%	30%		
ACTIVE	Jason Collett	41%	34%		
ACTIVE	Jamie Kah	41%	16%		
ACTIVE	John Allen	37%	20%		
ACTIVE	Clint Johnston-Porter	37%	20%		
ACTIVE	Ryan Maloney	36%	35%		
ACTIVE	Ashley Morgan	35%	5%		
ACTIVE	Ms Cejay Graham	35%	21%		
ACTIVE	Ethan Brown	33%	12%		
ACTIVE	Dean Yendall	33%	8%		

- the Betfair Profit on Turnover "POT%" and Profit & Loss "P/L" calculation includes commissions deducted.
- Minimum 20 rides.
- Past performance is not an indicator for future performance.
- Further insights can be accessed via <u>www.rapro.com.au</u> database platform.



TRAINER'S (AUD)

The below table display's trainer's that had a win strike rate equal or above 33% when ranked 1 (Top in race) on our Statfreaks AI ratings and returned a positive profit on turnover over the past 3-months rolling.

These trainers are currently in form and their runners are lining up with our top race rank rides. They have returned a positive return on investment with the betfair win starting price, and commission factored in.

January 1st ,2024 to March 30, 2024

STATFREAKS TRACKING TABLE						
TRACKING	TRACKING TRAINER 3-Month SR% BETFAIR POT%-3 - MONTH (FLAT BETTIN					
ACTIVE	Michael Freedman	50%	70%			
ACTIVE	Bjorn Baker	38%	6%			
ACTIVE	K A Lees	38%	6%			
ACTIVE	J A O'Shea	35%	2%			
ACTIVE	Matthew Dunn	33%	1%			

- the Betfair Profit on Turnover "POT%" and Profit & Loss "P/L" calculation includes commissions deducted.
- Minimum 20 Runners.
- · Past performance is not an indicator for future performance.
- Further insights can be accessed via <u>www.rapro.com.au</u> database platform.

COMBO - RIDER/TRAINER'S (AUD)

The below table display's combo's that had a win strike rate equal or above 33% when ranked 1 (Top in race) on our Statfreaks AI ratings and returned a positive profit on turnover over the past 3-months rolling.

These combos are currently in form together, and have returned a positive return on investment with the betfair win starting price, and commission factored in.

January 1st ,2024 to March 30, 2024

	STATFREAKS TRACKING TABLE					
TRACKING	TRAINER	3-Month SR%	BETFAIR POT%-3 - MONTH (FLAT BETTING)			
ACTIVE	Tim Clark - G Waterhouse & A Bott	60%	69%			
ACTIVE	Damian Lane - M Price & M Kent Jnr	54%	52%			
ACTIVE	James Mcdonald - C J Waller	48%	40%			
ACTIVE	Jason Holder - A J Gluyas	45%	42%			
ACTIVE	Clint Johnston-Porter - A G Durrant	35%	10%			

- the Betfair Profit on Turnover "POT%" and Profit & Loss "P/L" calculation includes commissions deducted.
- Minimum 10 rides.
- · Past performance is not an indicator for future performance.
- Further insights can be accessed via <u>www.rapro.com.au</u> database platform.

JOCKEY/TRAINER & COMBO UPCOMING

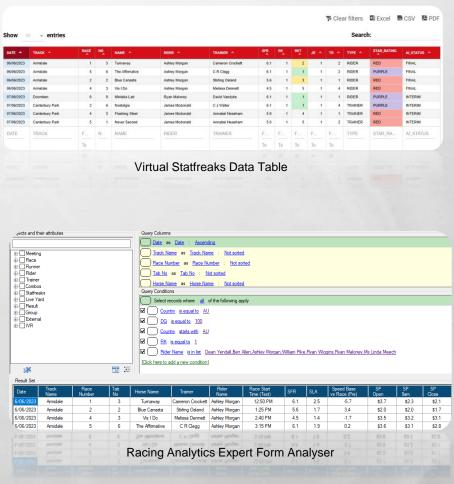
You can obtain a list of upcoming runners daily where statfreaks are tracking the rider/trainer and combos from

✓ The statfreaks membership portal with paid subscription access.

Web link: www.statfreaks.com.au/top-rider-trainer-performers-tracking-upcoming-aus-56522/

Running an analysis model from the racing analytics – expert form database platform with statfreaks module.

Enquire: www.rapro.com.au/enquiry-form/





OUR METHODOLGY

Harnessing the Power of the Racing Analytics Expert Form Database Platform.

Our examination of horse racing data is anchored by the Racing Analytics - Expert Form platform, the Statfreaks plugin, and Betfair's rich historical data.

The Racing Analytics platform is our primary tool for investigating the vast array of data from various races. With it, we scrutinize the performance histories of horses, jockeys, and trainers, and dissect diverse variables.

Statfreaks amplifies our analysis, providing advanced statistical capabilities for pattern recognition and predictive modeling. Betfair's historical data offers a broad base for our exploration, contributing a wealth of information.

For those keen on conducting personal research, the platform is accessible via subscription at www.rapro.com.au. Here, you can engage directly with the same data environment we utilize for our analysis and discover your own unique insights.

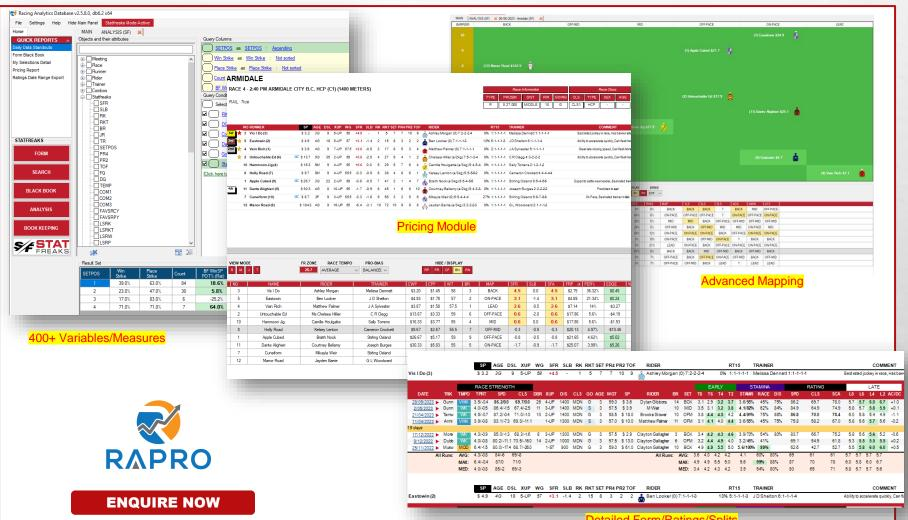


- 500+ variables pre and post race.
- ✓ Develop your own historical custom-built models.
- ✓ Transform models into shortlisted contenders for future events.
- ✓ Perform backward simulations using Betfair SP Win/Place/Lay.
- ✓ Monitor selections & conduct retrospective analysis.
- Combine Statfreaks AI data with advanced form analysis, mapping, enhanced statistics and race pricing profiles.
- ✓ Speed, Class, *IVR/Sectional Benchmarking & *Live Yard

^{*} Additional Paid Addon/Subscription

RACING ANALYTICS EXPERT FORM – SF MODULE





Detailed Form/Ratings/Splits

RACING ANALYTICS— BACKWARDS SIMULATION

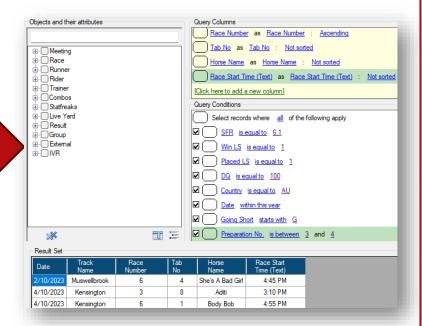


The RAPRO Expert Form Module lets you create and refine your own models. By exploring pre-race factors, you can develop historical models, then use them for upcoming events to find potential investments efficiently.

Objects and their attributes ⊞- Runner ■ Rider . ☐ Trainer Combos ⊞- Live Yard Select records where all of the following apply - Result SFR is equal to 6.1 ⊕- Group Placed LS is equal to 1 DQ is equal to 100 Country is equal to AU Date within this year Going Short starts with G **XX** Preparation No. is between 3 and 4 Result Set 32.0% 19 41.0% 22 4.5% 11.7% 25.2% 2023 18.0% -35.5% 55.0% 2023 36.0% 71.0% -35.0% 2023

HISTORICAL

UPCOMING



Require more info?

27.4%

28.1%

22.8%

15.3%

22.4%

18.5%

6.0%

ENQUIRE NOW

CONVERT

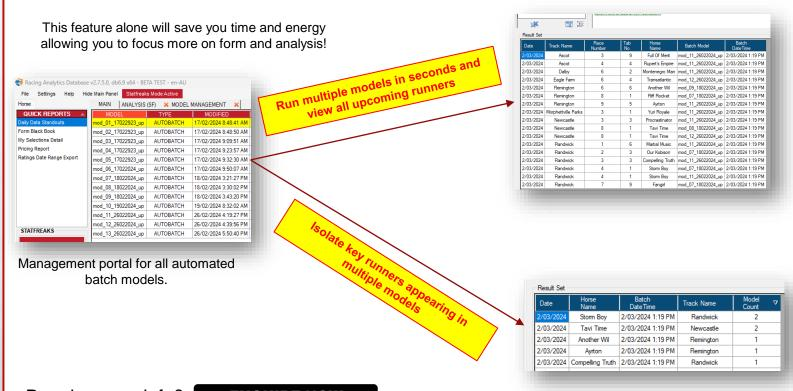


2023

RACING ANALYTICS— BATCH MODEL AUTOMATION



Welcome to the Racing Analytics "Batch Model Automation" feature. This enables the automatic execution, display, and recording of upcoming model runners, including their names and timestamps. It facilitates rapid identification of runners across various models, and as data accumulates, it allows for enhanced historical analysis of patterns and performance.



Require more info?

ENQUIRE NOW

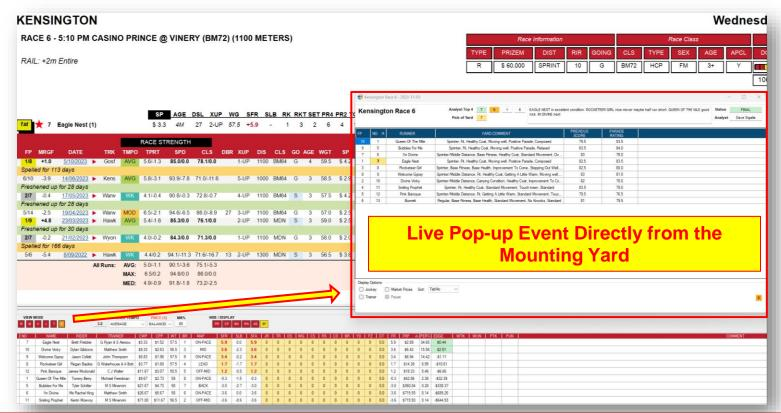


RACING ANALYTICS - SF + LIVE YARD



Get the latest insights from "Racing Analytics" with live, runner-by-runner analysis direct from the mounting yard. Our expert analysts provide in-depth profiles on each horse, focusing on key characteristics that matter. Our advanced algorithms then translate these insights into an essential yard rating.

Enjoy features like live commentary, automatic updates, and top picks for the yard — all with a primary focus on VIC/NSW Metro main events. Elevate your race day experience with concise, expert analysis delivered straight to your newsletter.





Require more info?

ENQUIRE NOW



CONTACT

We hope you enjoyed our newsletter!

If you would like to request specific analysis to be included in upcoming newsletters, we encourage you to use the web contact form provided below. Your requested analysis may be considered for inclusion in our upcoming newsletters.

WEB: WWW.STATFREAKS.COM.AU/CONTACT/

MAIL: PO BOX 4063 ESSENDON FIELDS, AUSTRALIA, VICTORIA 3041

EMAIL: lnfo@statfreaks.com.au